

$Vertiv^{TM} Geist^{TM}SwitchAir^{\otimes}$

Airflow Management Solution for Network Equipment





Geist™SwitchAir®

At Vertiv we believe that being mindful of product design, development, use, and disposal are important to the longevity of our industry.

Checkout these environmentally conscious features of the Geist™ SwitchAir*:

- Improves energy efficiency by preventing hot air recirculation
- Reduced networking equipment failure rate to extend device life

Product Types

Passive SwitchAir

Passive SwitchAirs provide a dedicated path for cool air to flow to the air intake of the network switch.

Active SwitchAir

Active SwitchAirs utilize internal fans to pull cool air from the front of the cabinet to the air intake of the network switch.

Product Features

Targeted Airflow

 Provides a path for cool air to flow to the intake of network switch equipment.

Airflow Management

 Creates a barrier to effectively prevent hot exhaust air from entering switch intakes.

Fast Installation

 Easily install the SwitchAir into the front of the cabinet in the same U space as the network switch equipment.

Easy Selection

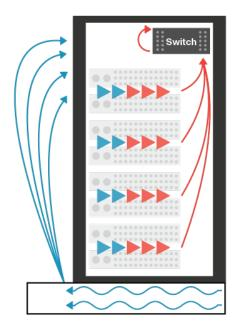
 Utilize the SwitchAir Finder to identify the SwitchAir with the airflow pattern needed for installed network equipment.

Say Goodbye to Overheated Switches

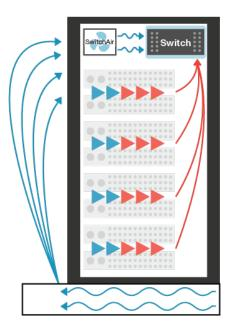
SwitchAir® Cooling

Network switches, load balancers and routers typically sit at the top and back portion of the rack. In a traditional Hot Aisle / Cold Aisle data center design, this placement makes it difficult for cold air to flow from the front of the rack to the air intakes of network switch equipment increasing chances of failure over time. If network equipment begins to overheat, blanking panels are commonly removed from the front of the rack in an effort to provide cool air to the device. This ultimately results in recirculation of hot air into the cold aisle potentially increasing the intake temperature of other devices in the rack.

The SwitchAir replaces the blanking panel and provides a path for cool air to flow from the front of the rack to the air intakes regardless of where the equipment is mounted.



Network switches mounted at the top and rear of the rack are susceptible to heated air from the servers. This hot air is recirculated, putting stress on the device.



SwitchAir products direct cool air to the network switches, significantly lowering operating temperatures.





SwitchAir® for Every Switch

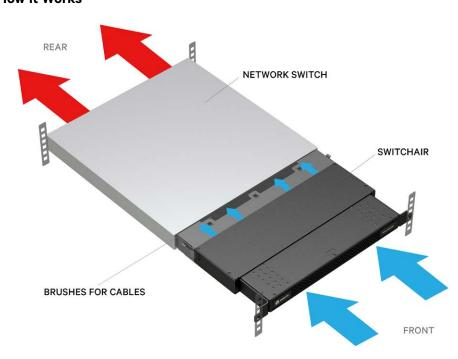
MODEL #	CATEGORY	SWITCH AIRFLOW PATH	PROFILE	AVAILABILITY	AIRFLOW VOLUME
SA1-01001NB	Passive	Dual Side Intake	1 U	Built-to-Order	N/A
SA1-01001SS	Passive	Single Side Intake	1 U	Built-to-Order	N/A
SA1-01002	Passive	Rear intake - Front Exhaust	1 U	Stocked	N/A
SA1-01002L	Passive	Rear intake - Front Exhaust	1 U	Stocked	N/A
SA1-01002S	Passive	Rear intake - Front Exhaust	1 U	Stocked	N/A
SA1-01002XLNB	Passive	Rear intake - Front Exhaust	1 U	Stocked	N/A
SA1-02003	Passive	Rear intake - Front Exhaust	2U	Built-to-Order	N/A
SA1-02003XS	Passive	Rear Intake	2U	Built-to-Order	N/A
SA1-02005	Passive	Side Intake	2U	Built-to-Order	N/A
SA1-03001	Passive	Side Intake	3U	Built-to-Order	N/A
SA1-09001	Passive	Side Exhaust Deflector	9U	Built-to-Order	N/A
SA2-002	Active	Side Intake or Rear Intake	2U	Built-to-Order	47 CFM
SA2-003	Active	Single Side Intake	2U	Built-to-Order	47 CFM
SA2-004	Active	Front Intake	2U	Built-to-Order	94 CFM
SA2-006	Active	Side Intake Core Switch	2U	Built-to-Order	188 CFM

Which SwitchAir is right for your switch?

The SwitchAir provides cooling solutions for a wide range of switches and airflow configurations. To determine the SwitchAir that is right for your device, visit the SwitchAir Finder at www.Vertiv.com.

If you are unable to find your specific switch model, contact a local Vertiv sales representative for assistance.

How it Works



Availability

Stocked

The most popular SwitchAir models are stocked by a variety of distribution partners for immediate availability.

Built-to-Order

If your switch airflow path requires a Built-to-Order unit, please contact your preferred distribution partner for purchase.

3



Vertiv.com | Vertiv Headquarters, 1050 Dearborn Drive, Columbus, OH, 43085, USA

© 2022 Vertiv Group Corp. All rights reserved. Vertiv[™] and the Vertiv logo are trademarks or registered trademarks of Vertiv Group Corp. All other names and logos referred to are trade names, trademarks or registered trademarks of their respective owners. While every precaution has been taken to ensure accuracy and completeness herein, Vertiv Group Corp. assumes no responsibility, and disclaims all liability, for damages resulting from use of this information or for any errors or omissions. Specifications are subject to change without notice.