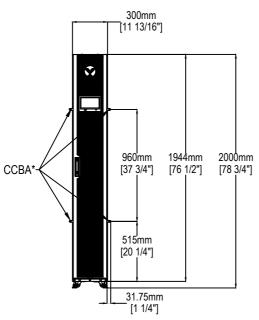
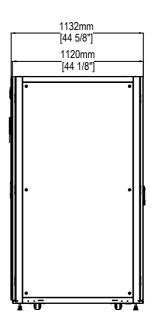


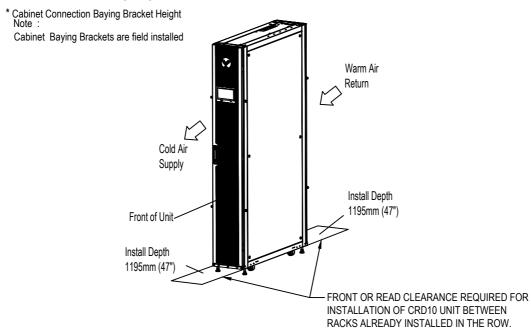
LIEBERT CRD10

CABINET DIMENSIONAL DATA (42U)





915MM (36") CLEARANCE REQUIRED IN BOTH FRONT AND BACK FOR SERVICE ACCESS.



MODEL	DRY WEIGHT	SHIPPING WEIGHT
#	kg (lb) net	kg (lb) net
CRD10	231(509)	313(690)

Document number: 01304907-SD

Page :1/3

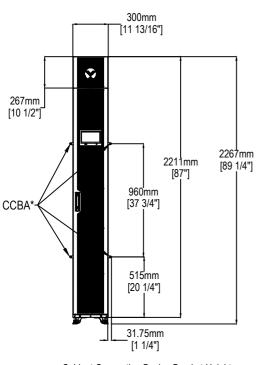
REV: 01

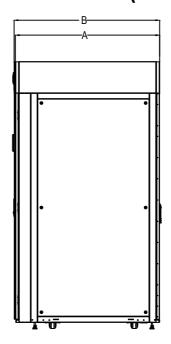
REV DATE: 2022/09/05

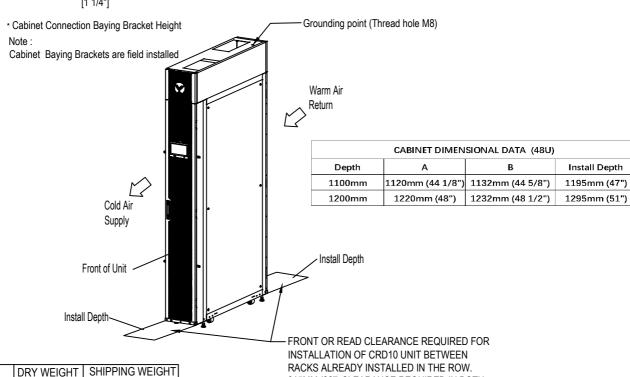


LIEBERT CRD10

CABINET DIMENSIONAL DATA (48U)







915MM (36") CLEARANCE REQUIRED IN BOTH

FRONT AND BACK FOR SERVICE ACCESS.

Document number: 01304907-SD

kg (lb) net

236(520)

kg (lb) net

318(700)

Page :2/3

MODEL

CRD10

REV: 01

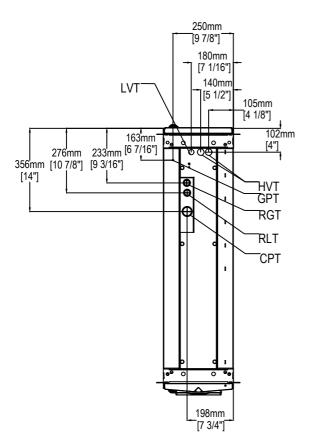
REV DATE: 2022/09/05



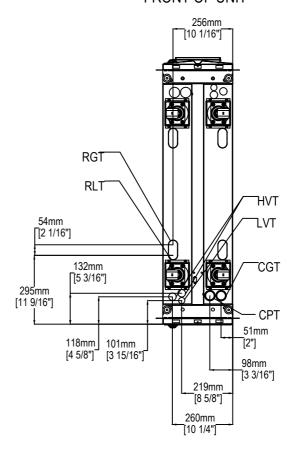
LIEBERT CRD10

PRIMARY CONNECTION LOCATIONS





BOTTOM CONNECTIONS FRONT OF UNIT



Note:

1. PIPING AND ELECTRICAL CONNECTIONS AVAILABLE AT THE TOP AND BOTTOM OF UNIT

UNIT TOP CONNECTIONS			UNIT BOTTOM CONNECTIONS		
RLT	Refrigerant Liquid Line Inlet	1/2" O.D. Copper Sweat	RLT	Refrigerant Liquid Line Inlet	1/2" O.D. Copper
RGT	Refrigerant Gas Line Outlet	5/8" O.D. Copper Sweat	RGT	Refrigerant Gas Line Outlet	5/8" O.D. Copper
CPT	Condensate Pump	1/2" NPTF FEMALE	CPT	Condensate Pump	1/2" NPTF FEMALE
HVT High Volt	High Voltage Top Connection	Combination Knockout	HVT	High Voltage Bottom Connection	Combination Knockout
	High vollage top confiection	1-1/8" (29 mm)			1-1/8" (29 mm)
LVT Lo	Low Voltage Top Connection	Knockout Hole Diameter	LVT	Low Voltage Bottom Connection	Knockout Hole Diameter
		7/8" (22 mm)			7/8" (22 mm)
GPT	Grounding Point	Thread hole M8	CGT	Condensate Gravity	1/2" NPTF FEMALE

Document number: 01304907-SD

Page :3/3

REV: 01

REV DATE: 2022/09/05