Vertiv[™] eSure[™] Rectifier

R48-4300E3A



Benefits

- Lower operating cost with high-efficiency eSure™ rectifiers, 96.5%
- Save on climate system dimensioning with 4.32 kW of full output power up to +45°C
- Operate your DC plant in the most demanding environments with wide input voltage range
- Easily expand capacity or perform maintenance during live system operation with hot-pluggable modules
- Rest assured with proven reliability that meets global safety standards

In addition to reducing power consumption and lowering operating cost, Vertiv™ eSure™ high-efficiency rectifiers offer superior performance and uncompromised reliability.

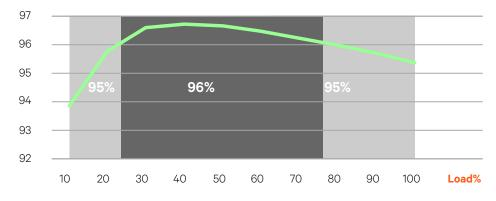
Description

The 4.32 kW high-efficiency Vertiv eSure rectifier is designed to convert standard AC supply voltages into stable nominal -48 V DC voltage that is adjustable to application needs. This constant power rectifier offers the latest patented switchmode technology, using DSP (Digital Signaling Processor) functionality for efficient operation.

For a higher load capacity, rectifiers can be connected in parallel to support a variety of telecom applications. Remote management and control of the power system is enabled when combined with a Vertiv™ controller.



% Efficiency



R48-4300E3A Efficiency Curve at 220 VAC Nominal

1



Technical Specifications

AC Input	R48-4300E3A
Voltage	85 VAC to 300 VAC (see figure 1) 200 VAC to 250 VAC (nominal)
Frequency	45 Hz to 65 Hz
Maximum Current	27 A @176 VAC
Power Factor	>0.99 for 50%-100% load

DC Output

Voltage	-42 VDC to -58 VDC
Maximum Power	4320 W
Maximum Current	81.5 A @ -53 VDC, limit set point 0 to 81.5 A (see figure 2)
Peak Efficiency	96.5%

Control and Monitoring

Alarms and Signaling	Alarm and status reported via CAN bus to system controller
	Green LED: Normal Operation
Visual Indications	Yellow LED: Alarm
	Red LED: Failure

Environmental

Operating Temperature	-40°C to 70°C / -40°F to +158°F (figure 3)
Storage Temperature	-40°C to 70°C / -40°F to +158°F
Relative Humidity	0 to 95%
Altitude	3000 m / 6560 ft at full power

Standards Compliance

Safety	EN 62368-1; IEC 62368
EMC	ETSI EN300 386: V1.6.1, Class A. EN55032, Class A
Environment	REACH, RoHS, WEEE

Mechanics

Dimensions (H x W x D)	41 × 84.5 × 330 mm / 1.61 × 3.33 × 13 inches
Weight	2 kg / 4.41 lbs

Ordering Information

Part Number	Description
1R484300E3A	eSure™ rectifier, -48 VDC, 4300 W

Figures

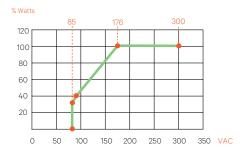


Figure 1: Output Power vs. Input Voltage and Vo≥53 VDC at Temperature ≤ 45°C

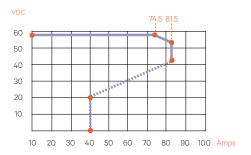


Figure 2: Output Voltage vs. Output Current at Max.Power 4320 W

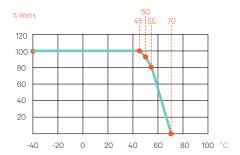


Figure 3: Output Power vs. Temperature at 305 VAC ≥ Vin ≥ 176 VAC and 58 VDC ≥ Vout ≥ 53 VDC