Vertiv[™] Liebert[®] Power-UPS Lithium PUL-400LVT / VPUL-400LVTR 120V 400VA – 240W



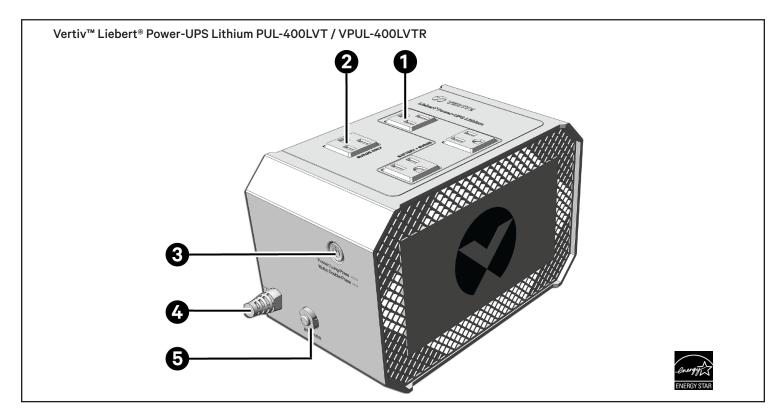
Quick Installation Guide



Learn more about your Vertiv UPS



Register your purchase



Item No.	Description	
1	Battery backup and surge protection outlets	
2	Surge only outlet	
3	Power and Mute button	
4	Input cord	
5	5 Circuit breaker	

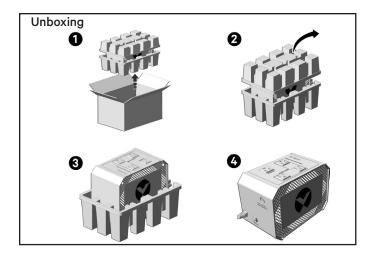
Alarm Details					
Indicators	LED Indicator	Alarm Frequency			
Normal Operation	Solid green	No audible noise			
Battery Mode	Blinking green	1 beep every 10 seconds			
UPS Warning	Solid red	1 beep every second			
Low-Battery Warning	Blinking green	1 beep every 2 seconds			
UPS Fault	Soild red	Constant, solid beep			

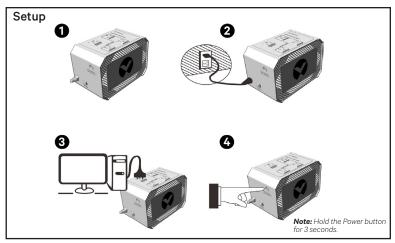
Warranty Information: Vertiv backs all Vertiv[™] Liebert[®] Power-UPS Lithium UPS systems with a 5 year advanced replacement warranty.

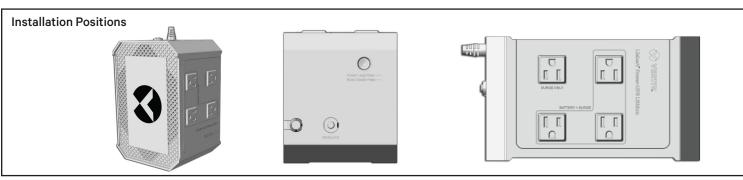
Vertiv[™] Liebert® Power-UPS Lithium PUL-400LVT / VPUL-400LVTR 120V 400VA - 240W



Quick Installation Guide







Troubleshooting Details				
Item No.	Symptom	Possible Cause	Corrective Action	
1	UPS does not turn on.	The Power/Mute button is not pressed.	Press and hold the <i>Power/Mute</i> button for 3 seconds and then release it to power on the UPS.	
2	UPS operates only in battery mode, even when there is normal AC present. Fault icon is illuminated.	UPS input cord is not plugged in or the external AC circuit breaker is tripped.	Ensure the UPS is plugged into a properly wired and grounded outlet. Avoid using extension cords, adapters, or other electrical connectors.	
		The wall outlet is without electricity due to the tripping of an external AC circuit breaker.	Reset the circuit breaker in the external panel. If the AC circuit breaker trips after UPS starts up, call 1-800-222-5877 for service/warranty replacement.	
		UPS input circuit breaker is tripped.	Reset the circuit breaker by pressing the plunger back in. If the AC circuit breaker trips after UPS starts up, reduce the load on the UPS.	
3	Power/Mute button is illuminated red.	UPS has detected an internal fault.	Call 1-800-222-5877 for service/warranty replacement.	
4	UPS does not provide expected runtime.	The batteries may be fully discharged or at the end of useful service life.	Charge the batteries for at least 3 hours and retest. If the runtime is still less than expected, check that the UPS is not overloaded.	
5	Equipment shuts off when operating in battery mode.	Equipment is plugged into the SURGE ONLY outlet.	Move this piece of equipment to one of the BATTERY + SURGE outlets.	
		UPS has shutdown.	The battery has discharged. Wait for input AC power to return for the UPS to restart and provide output power.	

To contact Vertiv Technical Support: visit www.Vertiv.com, email at liebert.upstech@vertiv.com or call 1-800-222-5877



