



Vertiv

Vertiv designs, builds and services mission critical technologies that enable the vital applications for data centers, communication networks, and commercial and industrial environments. We support today's growing mobile and cloud computing markets with our portfolio of power, thermal, infrastructure management products, software and solutions, all complemented by our global service network. Bringing together global reach and local knowledge, and our decades-long heritage including brands like Chloride®, Liebert® and NetSure™, our team of experts is ready to take on your most complex challenges, creating solutions that keep your systems running — and your business moving. Together, we're building the future of a world where critical technologies always work.

Your vision, Our passion.

Vertiv.com






Table of Contents

	<u>Page</u>	<u>5</u>	<u>Vertiv[™] Knürr[™] MIR2</u>
	<u>Page</u>	<u>8</u>	<u>Vertiv[™] Knürr[™] MIR2 - Server Rack</u>
	<u>Page</u>	<u>10</u>	<u>Vertiv[™] Knürr[™] MIR2 - Network Rack</u>
11111	<u>Page</u>	<u>18</u>	<u>Vertiv[™] Knürr[™] MIR - IP 54 Rack</u>
	<u>Page</u>	<u>20</u>	<u>Vertiv[™] Knürr DCM</u> [™]
	<u>Page</u>	<u>30</u>	<u>Vertiv[™] Knürr DCM[™] Colocation Rack</u>
	<u>Page</u>	<u>34</u>	Vertiv [™] Knürr [™] Rack Specific Accessories

3



Vertiv[™] Knürr[™] MIR2

One system with Infinite Possibilities

Vertiv™ Knürr™ MIR, the classic amongst innovative racks, is demonstrated by the long-standing and continuous satisfaction of our customers.

Drawing on Vertiv's extensive experience with a wide range of applications, Miracel™ has now been adapted for network and server applications. The innovative Vertiv™ Knürr™ MIR2 has been designed to meet current requirements in order to ensure that it will continue to meet customers' needs well into the future.


For both network and server applications, the highly versatile Vertiv Knürr MIR2 combines various components and applications in one place.

Being a modular rack system, it can easily be expanded at any time and the cable entry points can be flexibly tailored for specific needs.

With a load rating of 800 kg, Vertiv Knürr MIR2 is a **cleverly designed space-saving rack** that offers ample space for a wide range of equipment and, thanks to the absence of depth members, also present at the sides, it provides maximum flexibility with the greatest possible space for cables and cooling components.

This rack's integrated castors and doors also make it easy to move without needing to be tilted.

Made from aluminum, Vertiv Knürr MIR2 is extremely **light**, minimizing raised floor loading and making it easy to transport and set up. The clever, fully-integrated T-slot system in the aluminum extrusions also allows for the free configuration of accessories and makes it easy to install each and every component.



Vertiv™ Knürr™ MIR2

Benefits of an All-in-One Server and Network Rack

Vertiv™ Knürr™ MIR2 - Technical Data

Material

- Extruded aluminum.
- Corner piece: die-cast aluminum.
- · Casing: galvanized steel sheet.
- Doors: steel sheet.

Installation dimensions in accordance with IEC 60297-1 and IEC 60297-2

- Height: 42 HE / 47 HE
 (1 HE (or 1U) = 44.45 mm).
- Width: 482.6 mm (19" version).

Available space

 80 mm jumpering space at the front, 215 mm ranges; customizable up on request.

- Internal hinge: 130° for rack suites: 160° for stand-alone racks.
- External hinge: 180° for standalone racks and rack suites.

Installation options

- Stationary: on levelling feet.
- Mobile: with castor mounting and levelling feet.

Finish / Colour

- Basic rack: polished.
- Visible surface of casing, powdercoated RAL 7021 dark-grey and RAL 7035 light-grey.

Static load rating

- 8000 N (stationary version).
- 4000 N (mobile version).


Tests depending on the design

- Earthing and earth wire test in accordance with DIN EN 62368.
- Other standards and certificates upon request.

Rack suites

To create a rack suite with "n" racks, you will need:

- 1 x rack without side panels and one rack with side panels.
- 1 x set of rack connectors per connection.













Load rate raised from 500kg up to 800kg



Light weight aluminium construction, minimizes raised floor loading



Clickystem, easy mounting accessories

GENERITS OF AN ALL IN ONE RACK



Modular design makes it easy to combine with DCM racks and SmartAisle™ Containment




Castors for easy transport

Vertiv™ Knürr™ MIR2 - Server Rack - Features

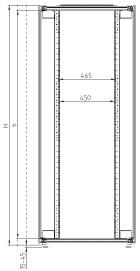


Vertiv[™] Knürr[™] MIR2 – Server Rack

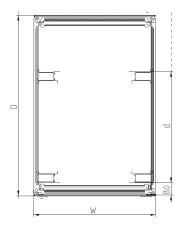




Vertiv[™] Knürr[™] MIR2 Server Rack ITC20025



ITC20026



Vertiv™ Knürr™ MIR2 - Server Rack

- With fixed 19" mounting on the front and rear for IEC 297-3-compliant components.
- Perforated single leaf front and rear doors.
- Special 19" server extrusions for mounting all trade-standard 19" servers.
- Components compliant with IEC 297-3.
- Cable entry via base and top cover.
- Cable entry on the top cover, at the rear, can be completely removed, allowing the top cover to be fitted and removed after cabling.

Jumpering space

• Front: 80 mm.

Load rating

• 8000 N static.

Protection rating

IP 20.

Tests

- Earthing complaint with VDE 0100 T540
- Earthing complaint with DIN EN 62368
- IP testing according IEC 60529

Material / Finish

- Basic rack: extruded aluminum.
- Corner piece: die-cast aluminum, polished.
- Covers: galvanized steel sheet, powder-coated texture.

- Doors: steel sheet, powder-coated texture.
- 19" extrusions, 2.0 mm galvanized steel sheet.

Colour

- x = .1 visible surfaces and covers, RAL 7035 light-grey.
- x = .8 visible surfaces and covers, RAL 7021 dark-grey.

Included in delivery

- 1 x basic rack.
- 4 x 19" steel sheet server extrusions with HE markings.
- 2 x side panels with quick connectors.
- 1 x top cover with cable entry rear(three-piece sliding plates, can also be fully opened).
- 1 x front door, single leaf, with handle and mounting for cylinder lock.
- 1 x rear door, single leaf, with handle and mounting for cylinder lock.
- 1 x complete earthing kit (VDE 0100).
- 4 x levelling feet.

Delivered

· Assembled.

W	Nom. height	D	U	Н	h	d	kg	Order No.	Units	
600	2000	1000	42	1969	1873	740	84	01.157.007.x-026	1 unit	
600	2200	1000	47	2191	2095	740	91	01.157.007.x-036	1 unit	
600	2000	1200	42	1969	1873	740	90	01.157.007.x-028	1 unit	
600	2200	1200	47	2191	2095	740	98	01.157.007.x-038	1 unit	
800	2000	1000	42	1969	1873	740	107	01.157.011.x-026	1 unit	P
800	2200	1000	47	2191	2095	740	116	01.157.011.x-036	1 unit	P
800	2000	1200	42	1969	1873	740	111	01.157.011.x-028	1 unit	P
800	2200	1200	47	2191	2095	740	123	01.157.011.x-038	1 unit	P

ITC20027

P = assemble to order (shipped within 5 working days). Caution: In case of larger orders, delivery times may increase.

Vertiv™ Knürr™ MIR2 - LAN Rack - Features



Vertiv[™] Knürr[™] MIR2 - LAN Rack

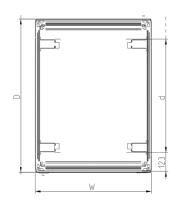




Vertiv[™] Knürr[™] MIR2 Network Rack ITC20028

465

ITC20029



ITC20030

Vertiv™ Knürr™ MIR2 - Network Rack

- With fixed 19" mounting on the front and rear for IEC 297-3-compliant components.
- Installation of slot-in runners, drawers, pull-out shelves and cable management equipment.
- Cable entry via plinth and top cover.
- Cable entry on the top cover, at the rear; top cover can be attached / removed after equipment installation.
- Heat is discharged via the raised top cover.
- Door opening angle 160° internal hinges.

Jumpering space

• Front: 123 mm.

Load rating

• 8000 N static.

Protection rating

• IP 20.

Tests

- Earthing complaint with VDE 0100 T540
- Earthing complaint with DIN EN 62368
- IP testing according IEC 60529

Material / Finish

- Basic rack: extruded aluminum.
- Corner piece: die-cast aluminum, polished.
- Casing: galvanized steel sheet, powder-coated texture.

- Doors, steel sheet, powder-coated texture, glass infill front door, single safety-glass panel, 4 mm.
- 19" extrusions, 1.5 mm galvanized steel sheet.

Colour

- x = .1 visible surfaces and covers, RAL 7035 light-grey.
- x = .8 visible surfaces and covers, RAL 7021 dark-grev.

Included in delivery

- 1 basic rack.
- 4 x 19" perforated steel sheet extrusions with HE markings.
 Depth 600 2 x 19".
- 2 x side panels with quick connectors.
- 1 x raised top cover with cable entry rear (three-piece sliding plates, can also be fully opened) at the rear.
- 1 x front door, single leaf, single safety-glass panel, with handle and mounting for cylinder lock.
- 1 x rear door, single leaf, steel sheet, with handle and mounting for cylinder lock.
- 1 x plinth with vents at the front and rear, including closed sides and mounting for filter mat.
- 1 x complete earthing kit (VDE 0100).
- 4 x levelling feet.

Delivered

• Assembled.

w	Н	D	U	h	d	kg	Order No.	Units
800	2120	600	42	1873		88	01.157.005.x-022	1 unit
800	2340	600	47	2095		96	01.157.005.x-032	1 unit
800	2120	800	42	1873	565	115	01.157.005.x-024	1 unit
800	2340	800	47	2095	565	116	01.157.005.x-034	1 unit
800	2120	1000	42	1873	740	126	01.157.005.x-026	1 unit
800	2340	1000	47	2095	740	138	01.157.005.x-036	1 unit

Vertiv[™] Knürr[™] MIR2 Server and Network Rack

Configurator

Vertiv[™] Knürr[™] MIR2 – configured by you

Vertiv Knürr MIR2 is one of our configurable rack platforms.

You can easily select the options you need for your individual rack, based on the matrix.



Example product number

	Di	mensio	ons	Doors		19" Ext	19" Extrusions		Cover parts					Colours
Product	Height	Width	Depth	Front Door	Rear Door	19" Front Vertical Extrusion	19" Rear Vertical Extrusion	Top Cover	Plinth	Side Panel	Packaging	Jumpering Depth	Free	Colour
N	В	8	Е	А	В	S	S	В	Α	В	Х	Q	Х	8



	D	imensio	ns	Do	ors	19" Ext	rusions	(Cover parts		1			Colour
	2	3	4	5	6	7	8	9	10	11	12	13	14	15
Option Matrix	Rack Height	Rack Width	Rack Depth	Front Door	Rear Door	19" Vertical Extrusion Front	19" Vertical Extrusion Rear	Top Cover	Plinth	Side Panel	Packaging	19" vertical extrusion, mounting position front and space between	Free	Colour
N= P Vertiv™ Knürr™ MIR2 Rack	B= P 42 U	6= 600 mm	C= 800 mm	A= P Glass single door right	A= P Glass single door right	A= P 19" vertical server extrusion with air partition and 3x1 U cut-outs*	H= 19" vertical extrusion with mounting holes	B= P Top Cover, with cut out for fan units, with cable inlet rear	A= Plinth, stationary 100mm, all sides closed	B= P Both sides	X = P Standard packaging	A= P 80/740mm*	X	1= P RAL 7035
	D= P 47 U	8= P 800 mm	D= 900 mm	Sheet steel single door right	B= P Sheet steel single door right	B= 19" vertical server extrusion with air partition	S= P 19" vertical server extrusion	C= P Top cover with cable inlet rear	B= Plinth, stationary 200mm, all sides closed	C= Partitioning wall fixed right		C= 115/740mm*		8= P RAL 7021
			E= 1000 mm	Perforated single door	Perforated single door	C= 19" vertical server extrusion with cable management*	T= 19" Vertical Extrusion with T-Slot	Top cover short with lateral cable inlet closed	F= P Without plinth. Adjustable feed only	D= Partitioning wall fixed left		D= P 123/740mm*		X= P blank **
			F= 1100 mm	D= 180° perforated single door right	D= 180° perforated single door right	H= 19" vertical extrusion with mounting holes	X= P Without 19" extrusions	G= Top cover short	G= Plinth, stationary 100mm, with vent slots	L= P Left		E= 200/740mm*		
			G= P 1200 mm	E= Glass double door	E= Glass double door	S= P 19" vertical server extrusion		S= Top cover without cut out for fan units, with cable inlet rear, with spacer	H= Plinth, stationary 200mm, with vent slots	R= P Right		F= 215/740mm*		
				Sheet steel double door	Sheet steel double door	T= 19" Vertical Extrusion with T-Slot		X= P Without top cover	R= P Mobile casters	X= P Without side panels		G= P 150/740mm*		
				G= P Sheet steel perforated double door	G= P Sheet steel perforated double door	X= P Without 19" extrusions						Q= 80/565mm*		
				H= 180° perforated double door	H= 180° perforated double door							T= 123/565mm*		
				M= 180° sheet steel single door right	M= 180° sheet steel single door right							U= 150/565mm*		
				N= 180° sheet steel double door	N= 180° sheet steel double door							V= 200/565mm*		
				P= 180° glass single door right Q=	P= 180° glass single door right Q=									
4				180°glass double door X= Without door	180°glass double door R= rear panel									
s	ELECT Y	OUR OP	TIONS		X= P Without door									

Remarks:

 $^{^{\}ast}$ $\,$ this options might not be possible with each Rack width, depth and 19" mounting position.

^{**} use "X" if select no cladding parts.

Vertiv[™] Knürr[™] MIR2 Server and Network Rack

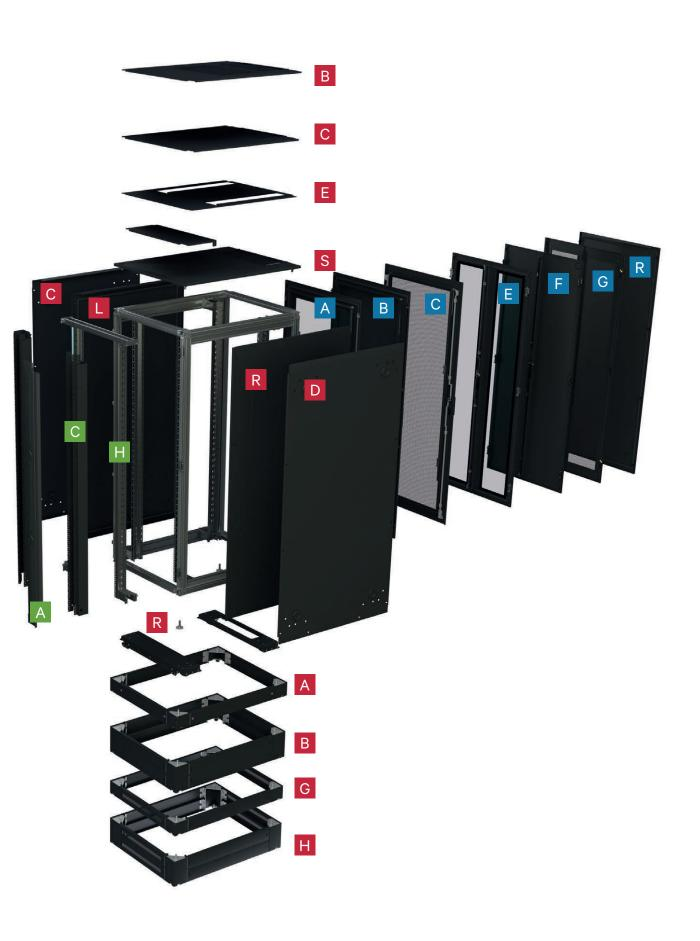
Configurator – Technical Overview of selectable options



Overview of all mountable parts

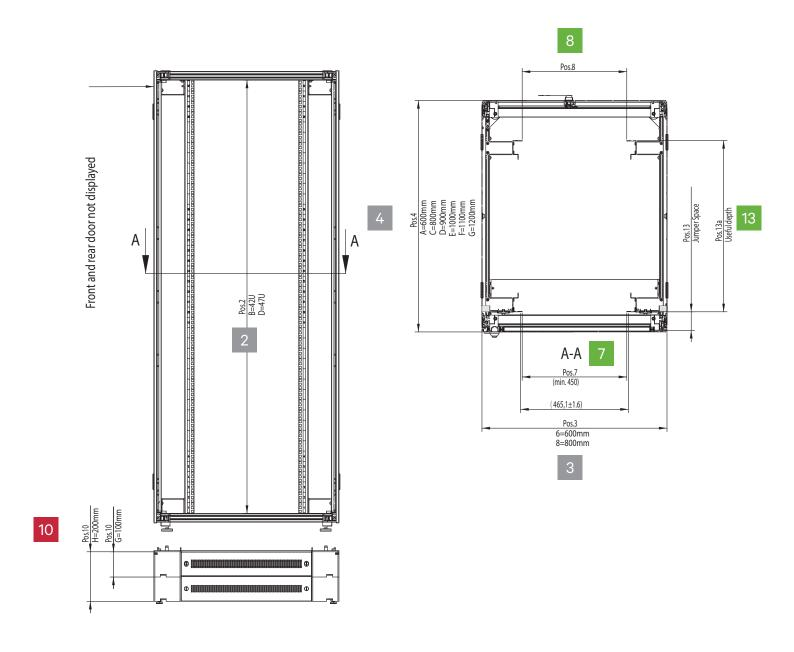
	2	3	4	5	6	7	8	9	10	11	12	13	14	15
Product	Height	Width	Depth	Front Door	Rear Door	19" Vertikal Extrusion front	19" Vertikal Extrusion rear	Top Cover	Plinth	Side Panel	Packaging	Jumpering Space	Free	Colour





Vertiv[™] Knürr[™] MIR2 Server and Network Rack

Configurator – Technical Overview of selectable options



	2	3	4	5	6	7	8	9	10	11	12	13	14	15
Product	Height	Width	Depth	Front Door	Rear Door	19" Vertikal Extrusion front	19" Vertikal Extrusion rear		Plinth	Side Panel	Packaging	Jumpering Space	Free	Colour

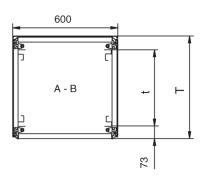






MIR20336

465 E I



Vertiv[™] Knürr[™] MIR IP 54, on request With single glass door, width 600 mm

- With fixed 19" component on the front and rear.
- For IEC 297-3-compliant components.
- Door opening angle, 180°.
- For installing 19" components on the front and rear.
- For installation equipment with a max. width of 450 mm.
- Installation accessories.

Jumpering space

• Front 73 mm.

Load rating

• 5000 N static.

Protection rating

• IP 54.

Tests

- Earthing complaint with VDE 0100 T540
- Earthing complaint with DIN EN 62368
- IP testing according IEC 60529

Material / Finish

- Basic rack, extruded aluminum, polished.
- Corner piece, die-cast aluminum, polished.
- Covers, zinc-passivated sheet steel, powder-coated texture.
- Doors, sheet steel, powder-coated texture, glass infill, front door, single safety-glass panel, 4 mm.
- Multifunctional braces and 19" extrusions, sheet steel, zinc-passivated.

Colour

 Visible surface of the covers, RAL 7035 light-grey.

Scope of delivery

- 1 x basic rack.
- 4 x 19"sheet steel angular extrusions with mounting holes.
- 2 x multifunctional braces for cable clamping and universal mounting options.
- 1 x top cover, closed, IP 54.
- 1 x front door, single, single safety-glass panel, with handle and mounting for cylinder lock, IP54.
- 1 x rear panel with quick connectors, IP 54.
- 2 x side panels with quick connectors, IP 54.
- 1 x floor, closed, IP 54.
- 4 x leveling feet (0 25 mm).

How supplied

Mounted.

Note on rack suites

To create a rack suite with "n" racks, the following is required:

- (n-1) racks without side panels.
- 1 rack with side panels.

In a rack suite, per connection you will require a set of BN 01.130.935.7 suite connectors.

W	Н	D	U	h	d	kg	Order No. UP
600	1800	600	37	1652	440	75	01.132.271.1 1 unit
600	2000	600	41	1852	440	80	01.132.272.1 1 unit
600	1800	800	37	1652	640	83	01.132.277.1 1 unit
600	2000	800	41	1852	640	90	01.132.278.1 1 unit

MIR00301 Accessories for Vertiv™ Knürr™ MIR IP54 Rack on request





MIR00070

Vertiv™ Knürr™ MIR top cover Closed, IP54

 Can be optionally used as top cover or bottom cover (combination with stationary plinth in not possible with us as bottom cover).

Protection rating

Installation in the Vertiv[™] Knürr[™]
 MIR (depending on other rack
 components), achieves a
 maximum protection rating
 of IP 54.

Finish

• Powder-coated texture, RAL 7035.

Scope of delivery

- 1 x cover, closed.
- 1 x Mounting kit.

How supplied

• In sets.

W	D	Order No.	UP
600	600	01.130.690.1	1 unit
600	800	01.130.691.1	1 unit
600	900	01.130.692.1	1 unit
600	1000	01.127.700.1	1 unit
600	1200	01.133.760.1	1 unit
800	600	01.130.691.1	1 unit
800	800	01.130.699.1	1 unit
800	900	01.130.700.1	1 unit
800	1000	01.127.702.1	1 unit
800	1200	01.133.762.1	1 unit

Dimensions	in mm:	Conversion:		
W = Width	n = Installation height	U = Standard rack unit	kg = Weight	1 mm = 0.03937 inch
H = Height	d = Insertion depth	(1 U = 44.45 mm)		1 kg = 2.2046 pounds
D = Depth	L = Length	UP = Packaging unit		

Vertiv™ Knürr™ DCM Rack System

Market-leading Data Center Technologies for your Company

Integrated solutions. Integrated benefits. Integrated energy efficiency.

• Reliability:

Proven business-critical technologies that minimize failure sources and guarantee the greatest possible reliability for your IT systems.

Everything from one source:

One central provider for the provision, configuration, installation and support of your products and technologies.

• Integration:

From the rack through to the entire room - our products and services form one integrated holistic system.

Technical support:

Where required, on-site and factory-site support is provided by application specialists. Vertiv has the largest team of customer service specialists in the world.

Flexible configuration options:

Our products and technologies deliver flexibility, adaptability and cost-effective solutions.

Energy efficiency:

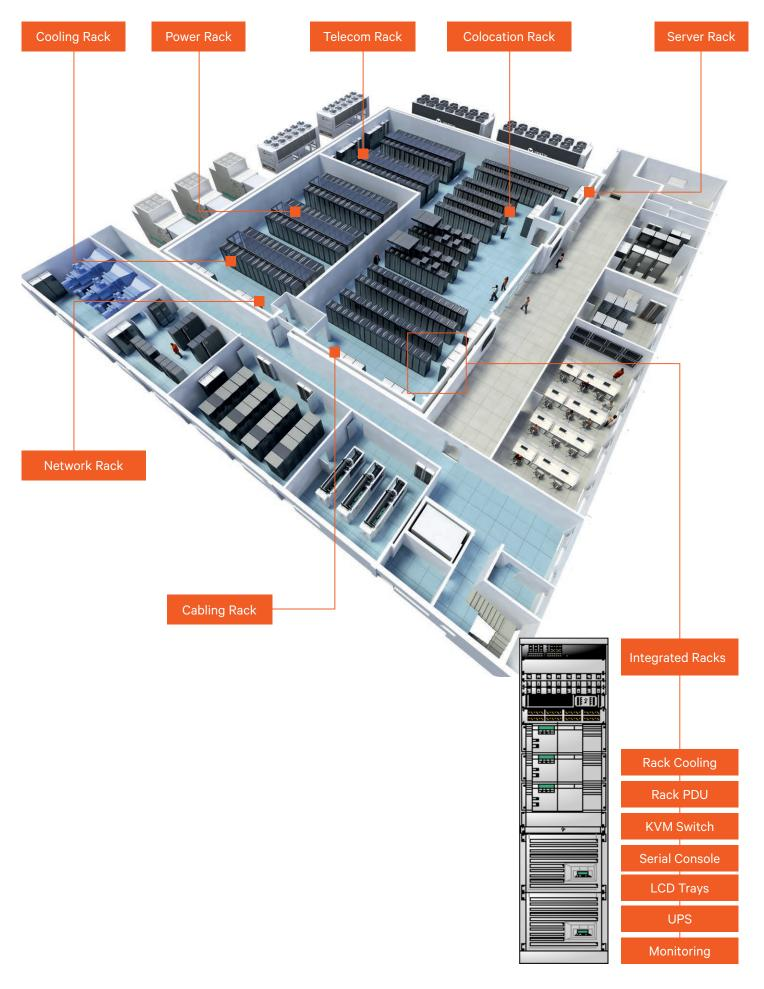
We offer our customers "Green IT" solutions that set standards on the ITC market – a datacenter infrastructure that stays abreast current and future requirements and facilitates management and automation of physical infrastructure.

Vertiv Knürr provides comprehensive products and services for all requirements – from compact racks and computer rooms, right through to global data centers.

Based on a variety of data centers' specific requirements, Vertiv has developed a customized, ready-made solution: rack systems with integrated thermal management, power supply cooling and monitoring. We also provide optional services such as on-site expertise and support, thereby ensuring that you can easily order, configure, manage and implement your Vertiv™ Knürr™ solution.







Vertiv[™] Knürr DCM[™]

The Modular Rack Platform for a Future-proof Data Center

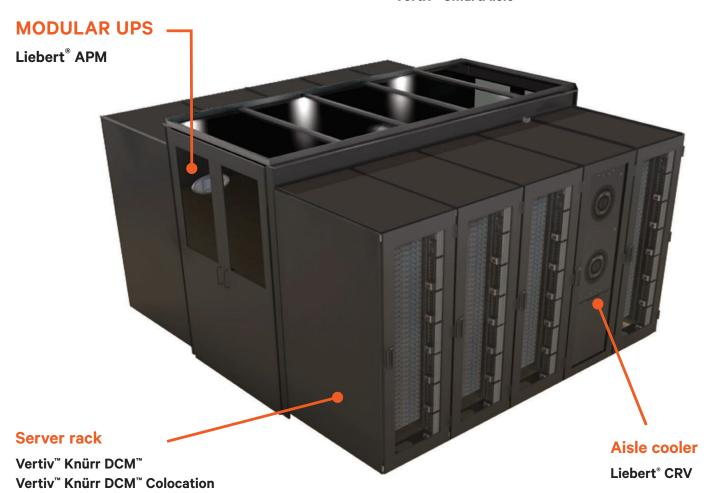
- Modular building box: quick, cost-effective and sustainable.
- Maximum space for power-supply and cabling components allowing them to be placed alongside the panels.
- Structural stability with low weight provided by light aluminum structure that can be disassembled.
- More variability with stepless, adjustable-depth air containment with vertical extrusions.

Everything in the data center begins with the Vertiv™ Knürr DCM™!

The Vertiv Knürr DCM is the modular building block for all "in row" applications of Vertiv's products. It's used as server racks, power racks, or storage racks.

COLD AISLE CONTAINMENT


Vertiv[™] SmartAisle[™]





Vertiv[™] Knürr DCM[™]

Application-optimized Server-Rack Solution - The Keystone for your IT Solutions



The right rack size for every application

- Vertiv[™] Knürr[™]
 Data Center Module
 The Vertiv[™] Knürr DCM[™] is
 Vertiv's globally available rack for world-wide, standardized data center planning.
- Global standard
 The 2000 mm height and
 1100 mm depth rack version is the global platform for rack suites at Vertiv. Cooling racks, power racks and server racks based on the Knürr DCM™ platform guarantee easy integration into the rack suite.
- Metric measurements for global use.
- Stable and secure
 Vertiv Knürr DCM
 seismic-tested version
 available up on request.
 Static load of up to 1500 kg.
 Flexible use as a server or active network rack.



Vertiv[™] Knürr DCM[™]

Features



1. DCM20059



3. DCM20030

High-load cabinet

Static load of 1500 kg featuring a new design, more stable profiles and new high-load corner joints. (1)

Screw design

Since the rack can easily be dismantled, even to the most restricted areas are accessible. (2)

Light aluminum frame

Lower weight allows for easier, lighter transportation. (3)

Convenient

Tool-free door assembly (4)

Low, heavy-duty casters

Even fully equipped rack can be moved safely and conveniently. (5)

Integrated tilt restraint

Quick and easy installation and disassembly.

Cable management

Guaranteed orderly and space-saving cable management. Adaptable to site installation requirements: cable management can be selected from an extensive range of accessory components. (6)

Largest possible perforation

For improved airflow. (7)

Maximum space

PDUs and cable management can also be housed in the space between the 19" level and the side panel.

Adjustable-depth air separation

Cold/warm air is sealed alongside the panels, permitting adjustment of the depth. The standard air-containment accessory (with 1 U slot) can be used to increase the usable space of your server rack up to 6 U. (8)




2. DCM20008



6. DCM20027



4. DCM20006



7. MIR20265



5. DCM20028

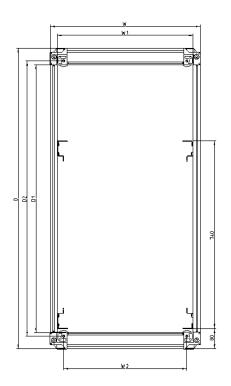


8. DCM20000

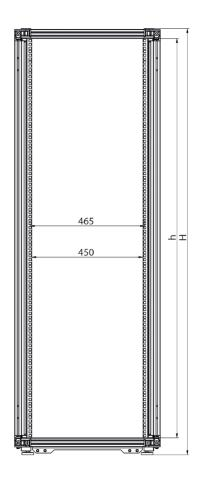


Vertiv™ Knürr DCM™

Technical Data



DCM20066



Material

- Extruded aluminum.
- Corner piece, die-cast aluminum.
- Covers, steel sheet, zinc-passivated.
- Steel sheet doors.

Installation dimensions compliant with IEC 60297-1 and IEC 60297-2

- Height: 42 U / 47 U / 52 U / 56 U
 (1U = 44.45 mm)
- Width: 482.6 mm (19" construction).

Available space

- Jumpering space, 80 mm.
- 130° door opening angle in the rack suite and 160° as individual rack.

Configurations

- Stationary on leveling feet.
- Mobile with caster mounting and leveling feet.

Finish/Colour

- Basic rack, polished.
- Visible surface of covers RAL 7021 dark-grey.

Static load rating

- 15000 N (stationary model).
- 10000 N (mobile model).

· Tests depending on design

- Earthing complaint with VDE 0100 T540
- Earthing complaint with DIN EN 62368
- IP testing according IEC 60529

Further standards and tests may be provided upon on request.

Rack suites

To create a rack suite with "n" racks, the following is required:

- n-1 racks without side panels and 1 rack with side panels.
- In a rack suite, per connection you one set of rack connectors.

Nom. dimension	W	W1	W2	D	D1	D2
W 600 / D 1000	591	535	485	986	856	885
W 600 / D 1100	591	535	485	1086	956	985
W 600 / D 1200	591	535	485	1186	1056	1085
W 800 / D 1000	791	735	685	986	856	885
W 800 / D 1100	791	735	685	1086	956	985
W 800 / D 1200	791	735	685	1186	1056	1085

Nom. height	Н	h	
H 2000	1983	1872	
H 2200	2205	2095	
H 2400	2428	2317	
H 2600	2605	2495	

Dimension	S II	n mm:		Con	version:			
W = Width	h	= Installation height	U	= Standard rack unit	kg	= Weight	1 mm	= 0.03937 inch
H = Height	d	= Insertion depth		(1 U = 44.45 mm)			1 kg	= 2.2046 pounds
D = Depth	L	= Length	UP	= Packaging unit				

Vertiv[™] Knürr DCM[™]

Configurator

• Up to 2.5 million different assembly options



Vertiv[™] Knürr DCM[™]

Configured by you

Impressive number of variations:

There are now up to 2.5 million options for a configuration with the 'Configurable Article Number' (which replaces the old order numbers).

A system building box that significantly simplifies your combinations.

This 'Configurable Article Number' reproduces all requested properties via multiple choice (see chart below), without requiring detailed rack descriptions.

Definite identification is also possible with a repeat order or upgrade.

The 'Configurable Article Number' makes a significant contribution to simplifying the selection and ordering process.



Product line

Vertiv[™] Knürr DCM[™]



Remarks

^{*} this options might not be possible with each Rack width, depth and 19" mounting position.

^{**} use "X" if select no cladding parts.



DCM20003 stationary

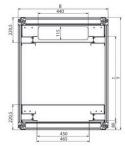
DCM20022 mobile




DCM20063 Average width 800 mm, stationary



DCM20062 Average width 600 mm, stationary



DCM20065 Average width 800 mm, mobile



DCM20064 Average width 600 mm, mobile

assemble to order (shipped within 5 working days).
 Caution: In case of larger orders, delivery times may increase.

Vertiv™ Knürr DCM™ 19" Heavy Duty Server Rack

Width 600 and 800, Stationary and Mobile

- Perforated front door.
- Perforated rear double door.
- Special 19" server extrusions for mounting all off-the-shelf 19" servers.
- Components compliant with IEC 297-3.
- Cable entry via top and bottom cover.
- Cable entry on the top cover can be completely removed at the rear allowing installing and removal of top cover after cabling.
- Mobile design includes heavy-duty casters with ample floor clearance.

Jumpering space

• Front 80 mm.

Load rating

- 15000 N static.
- 10000 N mobile in data center with load.

Protection rating

• IP 20.

Tests

- Earthing complaint with VDE 0100 T540
- Earthing complaint with DIN EN 62368
- IP testing according IEC 60529

Airflow circulation

Perforation: 83%.

Material / Finish

- Basic rack, extruded aluminum, polished.
- Corner piece, die-cast aluminum, polished.

- Doors, steel sheet, powder-coated texture.
- Covers, zinc-passivated steel sheet, powder-coated texture.
- 19" extrusions, 2.0 mm zinc-passivated steel sheet.

Colour

 Visible surfaces and covers coated with RAL 7021, dark-grey.

Scope of delivery


- 1 x basic rack.
- 4 x 19" server extrusions, steel sheet inclusive U marking.
- 2 x side panels with quick connectors.
- 1 x top cover with cable entry (three-piece sliding plates can also be opened completely).
- 1 x front door, single, perforated, with handle and mounting for cylinder lock.
- 1 x rear door, double, perforated, steel sheet, with handle and mounting for cylinder lock.
- 4 x leveling feet.
- 1 x complete earthing test (VDE 0100).
- Mobile design: additionally 2 caster mountings with heavy-duty casters and integrated cable entry.

How supplied

Mounted.

W	Н	D	U	d	kg	Model	Order No.	UP
600	2000	1200	42	740	117	Stationary with side panels	DB6GCGSSCFBXXX8	1 unit
600	2200	1200	47	740	121	Stationary with side panels	DD6GCGSSCFBXXX8	1 unit
800	2000	1200	42	740	132	Stationary with side panels	DB8GCGSSCFBXXX8	1 unit P
800	2200	1200	47	740	136	Stationary with side panels	DD8GCGSSCFBXXX8	1 unit P
600	2000	1200	42	740	75	Stationary, no side panels	DB6GCGSSCFXXXX8	1 unit
600	2200	1200	47	740	81	Stationary, no side panels	DD6GCGSSCFXXXX8	1 unit
800	2000	1200	42	740	92	Stationary, no side panels	DB8GCGSSCFXXXX8	1 unit P
800	2200	1200	47	740	94	Stationary, no side panels	DD8GCGSSCFXXXX8	1 unit P
600	2000	1200	42	740	127	Mobile with side panels	DB6GCGSSCRBXXX8	1 unit
800	2200	1200	47	740	146	Mobile with side panels	DD8GCGSSCRBXXX8	1 unit 🕑
600	2000	1200	42	740	85	Mobile, no side panels	DB6GCGSSCRXXXX8	1 unit
800	2200	1200	47	740	104	Mobile, no side panels	DD8GCGSSCRXXXX8	1 unit P
600	2400	1200	52	740		Stationary with side panels	on request	1 unit
800	2600	1200	56	740		Stationary with side panels	on request	1 unit
600	2400	1200	52	740		Stationary with side panels	on request	1 unit
800	2600	1200	56	740		Stationary with side panels	on request	1 unit





Vertiv[™] Knürr DCM[™] / Knürr[™] Miracel[™] 2 Extension Kit

The Knurr DCM™ / Knurr™ Miracel™ 2 Extension kit is ideal for assembling on existing Racks, if the equipment needs more space. The assembling of PDU's, cable management accessories is also possible within the frame.

Features:

- Extends the depth of the Rack.
- Rear door from the existing Rack can be used on the extension kit.
- Cable entry via base and top cover.
- Cable entry on the top cover, at the rear, can be completely removed, allowing the top cover to be fitted and removed after cabling.

Protection rating

• IP 20.

Tests

- Earthing compliant with VDE 0100 T 540.
- Earthing compliant with DIN EN 62368.
- IP test EN 60529.

Material / Finish

- Basic rack: extruded aluminum.
- Corner piece: die-cast aluminum, polished.
- Covers: galvanized steel sheet, powder-coated texture.

Colour

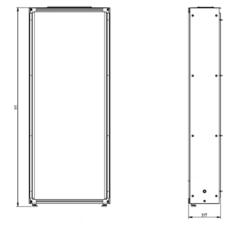
- x = .1, visible surfaces and covers, RAL 7035 light grey.
- x = .8, visible surfaces and covers, RAL 7021 dark grey.

Included in delivery

- 1 x Basic Rack extension kit.
- 2 x side panels with quick connectors.
- 1 x top cover with cable entry rear (three-piece sliding plates, can also be fully opened).
- 2 x levelling feet.

Delivered

Assembled





Extension Kit Depth 300mm

Width mm	Height mm	Depth mm	U	Order No.	UP
600	2000	300	42	01.157.150.x-001	1 unit
600	2200	300	47	01.157.150.x-002	1 unit
800	2000	300	42	01.157.150.x-004	1 unit
800	2200	300	47	01.157.150.x-005	1 unit



DCM20085



DCM20086



DCM20087

DCM20088



Perforation: 83%.

Vertiv™ Knürr DCM™ Colocation Rack

Width 800 mm

- Perforated front doors with one-point lock.
- Perforated rear doors with one-point lock.
- Special 19" server extrusions for mounting all off-the-shelf 19" servers.
- Components compliant with IEC 297-3.
- Standard cable entry with fixed cable duct on the right.
- Optional cable entry left and right via cover and shelf by reconfiguration of the cable ducts.
- Secure partitioning of the individual bays using securely mounted partition shelves.
- With lateral air containment at the front left and right, each with 1 U opening for mounting different components.
- Doors with handle and mounting for cylinder lock.
- Adjustment of the 19" extrusions in 50 mm increments.

Jumpering space

Front 80 mm.

Load rating

- 25 kg per rack unit (stationary).
- e.g.: $15 U \times 25 kg = 375 kg$ load for one bay.

Protection rating

IP 20.

Tests

- Earthing complaint with VDE 0100 T540
- Earthing complaint with **DIN EN 62368**
- IP testing according IEC 60529

Airflow circulation

Material / Finish

- Basic rack, extruded aluminum, polished.
- Corner piece, die-cast aluminum, polished.
- Doors, steel sheet. powder-coated texture.
- Partitioning walls, zinc-passivated steel sheet.
- 19" extrusions. 2.0 mm zinc-passivated steel sheet.
- Shelf supports, zinc-passivated.

Colour

• Visible cover surface Final digit of Order No. 1: RAL 7035 light-grey. Final digit of Order No. .8: RAL 7021 dark-grey.

Scope of delivery

- 1 x basic rack.
- 4 x 19" server extrusions with regular perforations, steel sheet with rack unit marking for each bay.
- 1 x top cover, including cable-inlet covers on the left and right sides.
- 1 x shelf, including cable-inlet cover on the right; open on the left for cable duct = cable entry.
- 2 x partitioning shelves for 3-way colocation.
- 1 x partitioning shelf for 2-way colocation.
- 3 x perforated front and rear doors for 3-way colocation.
- 2 x perforated front and rear doors for 2-way colocation.
- Air containment at the front with covered 1 U cut-out.

How supplied

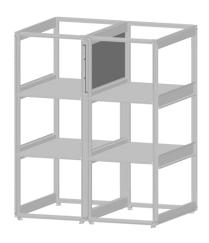
Mounted.



W	Н	D	U	d	kg	Model	Order No.	UP
800	2000	1100	13	740	136	3-way colocation without side panels	01.143.000.X-001	1 unit
800	2000	1200	13	740	142	3-way colocation without side panels	01.143.000.X-002	1 unit
800	2200	1100	15	740	145	3-way colocation without side panels	01.143.000.X-003	1 unit
800	2200	1200	15	740	150	3-way colocation without side panels	01.143.000.X-004	1 unit
800	2000	1100	20	740	95	2-way colocation without side panels	01.143.001.X-001	1 unit
800	2000	1200	20	740	122	2-way colocation without side panels	01.143.001.X-002	1 unit
800	2200	1100	23	740	125	2-way colocation without side panels	01.143.001.X-003	1 unit
800	2200	1200	23	740	123	2-way colocation without side panels	01.143.001.X-004	1 unit
800	2000	1100	13	740	175	3-way colocation with side panels	01.143.002.X-001	1 unit
800	2000	1200	13	740	184	3-way colocation with side panels	01.143.002.X-002	1 unit
800	2200	1100	15	740	178	3-way colocation with side panels	01.143.002.X-003	1 unit
800	2200	1200	15	740	194	3-way colocation with side panels	01.143.002.X-004	1 unit
800	2000	1100	20	740	155	2-way colocation with side panels	01.143.003.X-001	1 unit
800	2000	1200	20	740	164	2-way colocation with side panels	01.143.003.X-002	1 unit
800	2200	1100	23	740	165	2-way colocation with side panels	01.143.003.X-003	1 unit
800	2200	1200	23	740	170	2-way colocation with side panels	01.143.003.X-004	1 unit



DCM20110



DCM20109

Partitioning Wall for Retrofitting

- To secure the partitions between the individual bays against unauthorized access
- Each bay can be closed off separately after initial installation.
- The partitioning wall is inserted above and below on mounting strips provided for this purpose.
- The partitioning wall is screwed into place at the front and covered by the door.

Colour

- Order no.1: Powder-coated RAL 7035, light-grey texture.
- Order no.8: Powder-coated RAL 7021, dark-grey texture.

Finish / Colour

• Zinc-passivated steel sheet.

Scope of delivery

- 1 x partitioning wall for retrofitting.
- 1 x Mounting kit.

How supplied

• In sets.

Note

Partitioning wall can be installed from every position (top, middle, bottom, left and right).

Н	D	Model	Order No.	UP
2000	1100	For 3-way colocation	01.143.100.X-001	1 unit
2000	1200	For 3-way colocation	01.143.100.X-002	1 unit
2200	1100	For 3-way colocation	01.143.100.X-003	1 unit
2200	1200	For 3-way colocation	01.143.100.X-004	1 unit
2000	1100	For 2-way colocation	01.143.100.X-005	1 unit
2000	1200	For 2-way colocation	01.143.100.X-006	1 unit
2200	1100	For 2-way colocation	01.143.100.X-007	1 unit
2200	1200	For 2-way colocation	01.143.100.X-008	1 unit

W = Width h = Installation height U = Standard rack unit kg = Weigh	t 1 mm = 0.03937 inch
H = Height d = Insertion depth (1 U = 44.45 mm)	1 kg = 2.2046 pounds
D = Depth L = Length UP = Packaging unit	





DCM20099

Cable Duct for Retrofitting

- Secure cabling for data and power-supply lines.
- Subsequent installation in 2- or 3-way colocation.
- Cable duct can be rebuilt at any time.

Material

• Steel sheet 1.0 mm.

• Finish / Colour

• Zinc-passivated steel sheet.

Scope of delivery

- 1 x cable duct for retrofitting.
- 1 x Covers.
- 1 x Mounting kit.

How supplied

• In sets.



DCM20100

Н	Model	Order No.	UP
2000	Short, for 3-way colocation	01.143.101.0-001	1 unit
2000	Long, for 3-way colocation	01.143.101.0-002	1 unit
2200	Short, for 3-way colocation	01.143.101.0-003	1 unit
2200	Long, for 3-way colocation	01.143.101.0-004	1 unit
2000	For 2-way colocation	01.143.101.0-005	1 unit
2200	For 2-way colocation	01.143.101.0-006	1 unit



DCM20111

3-point Locking Upgrade Kit

- Upgrade kit for conversion to 3-point locking.
- Additional security.
- Can be upgraded at any time.
- Suitable for heights of 2000 and 2200 mm.

- Scope of delivery
 - 1 x Rod for locking unit.
 - 1 x Rod guide.
- How supplied
 - In sets.

Н	Model	Order No.	UP
2000, 2200	for 3-way colocation	01.143.102.7-001	1 unit
2000, 2200	for 2-way colocation	01.143.102.7-002	1 unit





Doors

Material

• Steel sheet: 1.0 mm.

Colour

- digit X of order number .1: RAL 7035 light-grey.
- digit X of order number .8: RAL 7021 dark-grey.

Included in delivery

- 1 x door, single, double leaf or rear panel.
- Mounting kit.

Delivered

• Pre-assembled.

Note

 Perforated doors (83% free surface) allow for optimum airflow throughout the rack.

Image	Description Version		Dime	nsions	Dimensions		
			H 200	H 2000 mm		00 mm	
			W 600 mm	W 800 mm	W 600 mm	W 800 mm	
	Steel sheet door with perforation,	160° opening angle, interal hinges	01.147.803.X	01.147.805.X	01.147.806.X	01.147.808.X	
DCM20097	single leaf	180° opening angle, external hinges	01.157.092.X-007	01.157.092.X-009	01.157.092.X-010	01.157.092.X-012	
	Steel sheet door	160° opening angle, interal hinges	01.147.921.X	01.147.929.X	01.147.922.X	01.147.930.X	
DCM20096	with perforation, double leaf	180° opening angle, external hinges	01.157.093.X-007	01.157.093.X-009	01.157.093.X-010	01.157.093.X-012	
	Steel sheet door without perforation,	160° opening angle, interal hinges	01.147.534.X	01.147.536.X	01.147.537.X	01.147.539.X	
DCM20127	single leaf	180° opening angle, external hinges	01.157.094.X-007	01.157.094.X-009	01.157.094.X-010	01.157.094.X-012	
	Steel sheet door	160° opening angle, interal hinges	01.147.570.X-002	01.147.570.X-010	01.147.570.X-003	01.147.570.X-011	
DCM20129	without perforation, double leaf	180° opening angle, external hinges	01.157.095.X-007	01.157.095.X-009	01.157.095.X-010	01.157.095.X-012	
	Glass door,	160° opening angle, interal hinges	01.147.540.X	01.147.542.X	01.147.543.X	01.147.545.X	
DCM20128	single leaf	180° opening angle, external hinges	01.157.090.X-007	01.157.090.X-009	01.157.090.X-010	01.157.090.X-012	
	Glass door,	160° opening angle, interal hinges	01.147.571.X-002	01.147.571.X-010	01.147.571.X-003	01.147.571.X-011	
DCM20130	double leaf	180° opening angle, external hinges	01.157.091.X-007	01.157.091.X-009	01.157.091.X-010	01.157.091.X-012	
	Rear panel		01.157.080.X-003	01.157.080.X-004	01.157.080.X-005	01.157.080.X-006	
MIR20315							

Top Cover

- With cable entry (sliding plates).
- For orderly cable management in the rack.

Material

• Steel, 1.5 mm.

• Finish / Colour

- digit X of order number 1: RAL 7035 light-grey, powder-coated texture.
- digit X of order number .8: RAL 7021 dark-grey, powder-coated texture.

Included in delivery

- 1 top panel with cable entry.
- Mounting kit.

Delivered

• In sets.

Image	Description			Dime	nsions		
				W 60	00 mm		
			D 600 mm	D 800 mm*	D 1000 mm	D 1100 mm	D 1200 mm
ITC20001	Top cover with lateral cable inlet			01.147.570.X	01.147.572.X	01.147.573.X	01.147.574.X
ITC20002	Top cover with rear cable entry		01.157.050.X-007	01.157.050.X-008	01.157.050.X-001	01.157.050.X-002	01.157.050.X-003
ITC20003	Top cover with cut out for fan units and cable inlet rear. Cut out closed with screwed blanking panel.*	*Note: For D800 only 3-fan unit possible!		01.157.052.X-001*	01.157.052.X-003	01.157.052.X-007	01.157.052.X-008
ITC20004	Top cover with cable inlet rear and 25 mm raised		01.157.051.X-001	01.157.051.X-002	01.157.051.X-004	01.157.051.X-011	01.157.051.X-012
ITC20005	Top cover, short d 250mm	01.147.268.X					
	Top cover extension Kit d 300mm	01.157.049.X-001					

Image	Description			Dimen	sions		
				W 800	0 mm		
			D 600 mm	D 800 mm*	D 1000 mm	D 1100 mm	D 1200 mm
ITC20001	Top cover with lateral cable inlet			01.147.575.X	01.147.577.X	01.147.578.X	01.147.579.X
ITC20002	Top cover with rear cable entry		01.157.050.X-011	01.157.050.X-012	01.157.050.X-004	01.157.050.X-005	01.157.050.X-006
ITC20003	Top cover with cut out for fan units and cable inlet rear. Cut out closed with screwed blanking panel.*	*Note: For D800 only 3-fan unit possible!		01.157.052.X-004*	01.157.052.X-006	01.157.052.X-009	01.157.052.X-010
ITC20004	Top cover with cable inlet rear and 25 mm raised		01.157.051.X-005	01.157.051.X-006	01.157.051.X-008	01.157.051.X-009	01.157.051.X-010
ITC20005	Top cover, short d 250mm	01.147.269.X					
	Top cover extension Kit d 300mm	01.157.049.X-003					



Bottom Plates

- For covering the rack underneath.
- With foam rubber seals and brush strips; cable entry at the front and rear.
- For racks with and without castor mounting.

Material / Finish

- Steel sheet, 1.5 mm, galvanized.
- For foam rubber seals (foam rubber, 50x30 mm).

Included in delivery

- Bottom plates.
- 2 x mounting brackets.
- Mounting kit.

Delivered

Image	Description			Dimensions				
			W 600 mm					
			D 800 mm	D 1000 mm	D 1100 mm	D 1200 mm		
ITC20006	Bottom plate closed, used with castor bracket		01.157.042.0-001	01.147.834.0	01.147.835.0	01.147.840.0		
ITC20007	Bottom plate for cable entry with foam rubber seal		01.157.041.0-001	01.147.846.0	01.147.847.0	01.147.852.0		
ITC20008	Bottom plate, modular		01.157.040.0-001	01.157.040.0-003	01.157.040.0-004	01.157.040.0-005		
ITC20009	Bottom plate for cable entry with brush strip		01.157.045.0-001	01.157.045.0-003	01.157.045.0-004	01.157.045.0-005		
ITC20010	Perforated bottom plate d 155mm	01.157.025.0-001						
	Bottom cover extension Kit with cable entry d 300mm	01.157.026.0-001						

Image	Description			Dimensions		
				W 800 mm		
			D 800 mm	D 1000 mm	D 1100 mm	D 1200 mm
ITC20006	Bottom plate closed, used with castor bracket		01.157.042.0-003	01.147.838.0	01.147.839.0	01.147.844.0
ITC20007	Bottom plate for cable entry with foam rubber seal		01.157.041.0-003	01.147.850.0	01.147.851.0	01.147.856.0
ITC20008	Bottom plate, modular		01.1570.040.0-006	01.157.040.0-008	01.157.040.0-009	01.157.040.0-010
ITC20009	Bottom plate for cable entry with brush strip	01.157.045.0-006	01.157.045.0-008	01.157.045.0-009	01.157.045.0-010	
ITC20011	Bottom plate for cable entry with brush strip		01.157.043.X.001	01.157.043.X.003	01.157.043.X.004	01.157.043.X.005
ITC20010	Perforated bottom plate d 155mm	01.157.025.0-003				
	Bottom cover extension Kit with cable entry d 300mm	01.157.026.0-003				

Plith

- Stationary, including levelling options.
- Cable entry accessible from all sides.
- Removable cover plates.
- Installation option for filter mat.

Load rating

• 10,000 N static.

Material

• Steel sheet.

Colour

• Digit X of order number .1: RAL 7035 light-grey.

• Digit X of order number .8: RAL 7021 dark-grey.

Included in delivery

- 4 x plinth corners, including levelling feet.
- 8 x cover plates without vents (for a height of 200 mm), 4 x cover plates without vents (for a height of 100 mm).
- 8 x cover plates (for a height of 200 mm), 4 without and

4 with vents, 4 cover plates (for a height of 100 mm, 2 without vents and 2 x with vents).

Mounting kit.

Delivered

In sets.

Image	Description			Dimensions					
	W 600 mm								
		D 600 mm	D 800 mm	D 1000 mm	D 1100 mm	D 1200 mm			
ITC20012	Stationary plinth, 100 mm high, without vents	01.157.055.X-001	01.157.055.X-002	01.147.738.X	01.147.739.X	01.147.740.X			
ITC20013	Stationary plinth, 100 mm high, with vents	01.157.060.X-001	01.157.060.X-002	01.157.060.X-004	01.157.060.X-005	01.157.060.X-006			
ITC20014	Stationary plinth, 200 mm high, without vents	01.157.056.X-001	01.157.056.X-002	01.147.788.X	01.147.789.X	01.147.790.X			
ITC20015	Stationary plinth, 200 mm high, with vents	01.157.065.X-001	01.157.065.X-002	01.157.065.X-004	01.157.065.X-005	01.157.065.X-006			
	Stationary plinth for Extension Kit 100mm high D300 without vents	01.157.067.X-001							
	Stationary plinth for Extension Kit 200mm high D300 without vents	01.157.068.X-001							

Image	Description			Dimensions				
		W 800 mm						
		D 600 mm	D 800 mm	D 1000 mm	D 1100 mm	D 1200 mm		
ITC20012	Stationary plinth, 100 mm high, without vents	01.157.055.X-007	01.157.055.X-008	01.147.746.X	01.147.747X	01.147.748.X		
ITC20013	Stationary plinth, 100 mm high, with vents	01.157.060.X-007	01.157.060.X-008	01.157.060.X-010	01.157.060.X-011	01.157.060.X-012		
ITC20014	Stationary plinth, 200 mm high, without vents	01.157.056.X-007	01.157.056.X-008	01.147.796.X	01.147.797X	01.147.798.X		
ITC20015	Stationary plinth, 200 mm high, with vents	01.157.065.X-007	01.157.065.X-008	01.157.065.X-010	01.157.065.X-011	01.157.065.X-012		
	Stationary plinth for Extension Kit 100mm high D300 without vents	01.157.067.X-002						
	Stationary plinth for Extension Kit 200mm high D300 without vents	01.157.068.X-002						

P = assemble to order (shipped within 5 working days). Caution: In case of larger orders, delivery times may increase.



Side Panel

- Side panel module for Miracel™ 2 and Knurr DCM™ Rack
- Material
 - Steel sheet: 1.0 mm.



ITC20016

Finish / Colour

- digit X of order number .1: RAL 7035 light-grey.
- digit X of order number .8: RAL 7021 dark-grey.

Included in delivery

- 1 x side panel.
- Mounting kit.

Delivered

In sets.

Н	D	Version	Order No.	Units
2000	300	Side panel Extension Kit	01.147.871.X-014	1 unit
2200	300	Side panel Extension Kit	01.147.871.X-015	1 unit
2000	600	Side panel	01.147.871.X-004	1 unit
2000	800	Side panel	01.147.871.X-005	1 unit
2000	1000	Side panel	01.147.876.X	1 unit
2000	1100	Side panel	01.147.877.X	1 unit
2000	1200	Side panel	01.147.878.X	1 unit
2200	600	Side panel	01.147.871.X-007	1 unit
2200	800	Side panel	01.147.871.X-008	1 unit
2200	1000	Side panel	01.147.880.X	1 unit
2200	1100	Side panel	01.147.881.X	1 unit
2200	1200	Side panel	01.147.882.X	1 unit

Partition Wall

Partition wall for retro-fitting

- For air containment between two fixed adjacent racks.
- The partition wall is fitted between two racks and can be inserted from one side of the linking racks.
- Guided along the upper rear extrusion of one of the linked racks.
- After the partition wall has been inserted, fasteners are bent or welded on one side of the wall and screwed into the vertical T-slot to secure the structure. The rack connectors supplied upon delivery are used on the opposite side.

Mounted partition wall fixed

- For air containment between two fixed adjacent racks.
- The partition wall is only mounted on one rack and must be mounted before the other racks are installed.
- The partition wall is slotted in at the top of the rear extrusion and attached to the basic rack with quick connectors.
- The rack connectors are then fitted to the top and bottom of the frame extrusions from the inside.
- Plastic cover extrusions are provided to seal the gap between the two racks.
 These can be clipped into place at the front and back of the gap.

Material

• Steel sheet: 1.0 mm.

Finish / Colour

- Digit X of order number .1: RAL 7035 light-grey, powder-coated texture.
- Digit X of order number.8: RAL 7021 dark-grey, powder-coated texture.

Included in delivery

- 1 x partition wall.
- 1 x set of rack connectors.
- 2 x cover extrusions, earthing set (for fixed partition wall only).
- Mounting kit.

Delivered

Image	Description		Dimensions			Dimensions	
			H 2000 mm			H 2200 mm	
		D 1000 mm	D 1100 mm	D 1200 mm	D 1000 mm	D 1100 mm	D 1200 mm
DCM20105 DCM20106	Partition wall for retro-fitting	01.147.644.X	01.147.645.X	01.147.646.X	01.147.647.X	01.147.648.X	01.147.649.X
DCM20103 DCM20104	Mounted, fixed partition wall	01.147.690.X	01.147.691.X	01.147.692.X	01.147.693.X	01.147.694.X	01.147.695.X

Air Containment

- The cold/warm area partition can be quickly and easily retrofitted into the rack.
- Side cover plates with 2 cut-outs each for cables (for 800 mm wide racks).
- 3 x 1 HE cut-outs, covered with cover plates (only in versions with vents).
- Bolted to the sides of the 19" extrusions (in 800 mm wide racks).
- Sealed off from the side panels or from the same level of adjoining racks.
- Foam components allow for infinite adjustability in terms of depth.

Material

· Steel sheet.

Colour

- Digit X of order number .1: RAL 7035 light-grey.
- Digit X of order number .8: RAL 7021 dark-grey.

Included in delivery

- 2 x side cover plates (for 800 mm wide racks).
- 1 x cover plate, bottom.
- 1 x foam block for the top.
- Mounting kit.

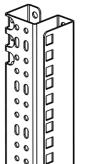
Delivered

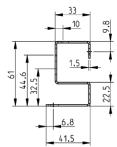
Image	Description	Version	Dimer	nsions	Dimensions		
			H 200	00 mm	H 2200 mm		
			W 600 mm	W 800 mm	W 600 mm	W 800 mm	
		for Racks with castor brackets	01.147.898.X	01.147.889.X	01.147.899.X	01.147.890.X	
LUF20350	Air containment without vents	for Racks without castor brackets	01.147.901.X	01.147.895.X	01.147.902.X	01.147.896.X	
	Air containment with 3 x 1 HE cover plates, vertical	for Racks with castor brackets		01.147.904.X		01.147.905.X	
LUF20351		for Racks without castor brackets		01.147.907.X		01.147.908.X	

Dimensions in mm:								version:
W = Width	h	= Installation height	U	= Standard rack unit	kg	= Weight	1 mm	= 0.03937 inch
H = Height	d	= Insertion depth		(1 U = 44.45 mm)			1 kg	= 2.2046 pounds
D = Depth	L	= Length	UP	= Packaging unit				



19" Vertical Extrusion with Mounting Holes and U Measure Tape





ITC20017

- For mounting 19" rack components.
- For mounting cable management systems and components.
- For mounting slot-in runners, intermediate fixed and pull-out shelves. (no adapter neccesary)
- For mounting drawers.

Material / Finish

- Steel sheet: 1.5 mm, galvanized.
- Measure Tape printed.

Included in delivery

- Front (2 x 19" vertical extrusions with cross beam and 2 x 19" mountings – for 600 mm wide racks without cross beam and 19" mountings).
- Rear (2 x 19" vertical extrusions with 4 x 19" mountings – for 600 mm wide racks without 19" mountings).


Delivered

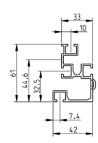
• In sets.

W	н	U	Description	Order No.	Units
600	2000	42	19" Vertical extrusion, front	01.157.110.7.003	1 pair
600	2000	42	19" Vertical extrusion, rear	01.157.110.7.003	1 pair
600	2200	47	19" Vertical extrusion, front	01.157.110.7.004	1 pair
600	2200	47	19" Vertical extrusion, rear	01.157.110.7.004	1 pair
800	2000	42	19" Vertical extrusion, front	01.157.113.7.003	1 pair
800	2000	42	19" Vertical extrusion, rear	01.157.114.7.003	1 pair
800	2200	47	19" Vertical extrusion, front	01.157.113.7.004	1 pair
800	2200	47	19" Vertical extrusion, rear	01.157.114.7.004	1 pair

19" vertical extrusion

aluminum with T-slot and increment slide





- For front and rear installation with in the rack.
- Spring nut, variable and adjustable, in U increments (19").

Material

• Extruded aluminum, polished.

Scope of delivery

 1 pair 19" LAN T-Slot, with cross beam (depends on order number), with mounting kit.

Note

Maximal loading per pair 400 kg.

ITC20018

W	Н	U	Description	Order No.	Units
800	2000	42	19"-LAN T-Slot, with cross beam, for front side	01.157.105.0.003	1 pair
800	2200	47	19"-LAN T-Slot, with cross beam, for front side	01.157.105.0.004	1 pair
800	2000	42	19"-LAN T-Slot, without cross beam, for back side	01.157.106.0.003	1 pair
800	2200	47	19"-LAN T-Slot, without cross beam, for back side	01.157.106.0.004	1 pair
600	2000	42	19"-LAN T-Slot, without cross beam, for front and back side	01.157.102.0.003	1 pair
600	2200	47	19"-LAN T-Slot, without cross beam, for front and back side	01.157.102.0.004	1 pair




LUF20337

U tape measure

- For sticking on 19" extrusions.
- Enables fast component positioning at the correct U position.
- Standard length, 48 U; shorten as required.
- Scope of delivery
 - 1 x tape measure.

U	Order No.	UP
48	01.128.400.9	1 unit



ITC20019

Mounting Adapter for 19" Server Extrusion

 For mounting standard Vertiv™ Knürr™ components (shelves, drawers, slot-in runners, keypad drawers, etc.) inside
 19" racks.

- Material
 - Steel sheet: 2 mm, galvanized.
- Included in delivery
 - 4 x adapters.

W	Н	U	Order No.	Units
63	44	1	01.147.640.9	1 set P

Mounting-Kit, wall



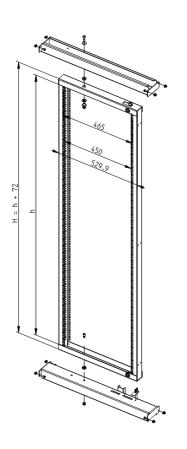
ITC20021

- Material
 - Sheet steel 3 mm.
- Finish
 - Powder coated, textured.
- Colour
 - Digit X = .1. RAL 7035 light-grey.
 - Digit X = .8. RAL 7021 dark-grey.
- Supply schedule
 - 1 unit, with 2 top cover screws.

W	Order No.	Units
800	01.157.140.X.001	1 unit

Dimensions in mm:	Conversion:	
W = Width h = Installation height	U = Standard rack unit kg = Weight	1 mm = 0.03937 inch
H = Height d = Insertion depth	(1 U = 44.45 mm)	1 kg = 2.2046 pounds
D = Depth L = Length	UP = Packaging unit	





19"-Swing frame

for open angle 135° or 145°

 Caution: The cabinet must be screwed to the floor and wall when using the swing frame!

19"-Swing frame

- For installation of 19"-components to IEC 297-3.
- Permits easy access to second mounting level and to components installed in the swing frame.
- Mountable into Racks with 800 mm widths only.

Load rating

- 200 kg at mounting position A.
- 300 kg at mounting position B.

Material

• Sheet steel 2 mm.

Finish

• Powder coated, textured.

Colour

- Digit X = .1. RAL 7035 light-grey.
- Digit X = .8. RAL 7021 dark grey.

Supply schedule

- 1 x 19"-Swing frame.
- 1 x Mounting frames top and bottom.
- 1 x Square Key.
- 1 x Mounting hardware.

Delivered

Assembled.

Note

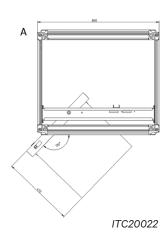
Installation of a swing-frame reduces the nominal installation height of the rack at 4U.

W	Н	U	h	Order No.	Units	
800	2000	39	1732	01.157.130.X.003	1 unit	
800	2200	44	1954	01.157.130.X.004	1 unit	

ITC20020

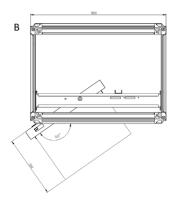
19"-Swing frame

for open angle 135° or 145°



Mounting position A

- Load rating max. 200 kg.
- Opening angle 135°.
- Useful depth in swing frame 470 mm.
- For Racks with 800 mm width only.

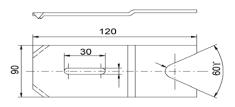


ITC20023

Mounting position B

- Load rating max. 300 kg.
- Opening angle 145°.
- Useful depth in swing frame 360 mm.
- For Racks with 800 mm width only.

Mounting-Kit, floor mounting



MIR00319

Material

• Sheet steel, 3,0 mm.

Finish

· Zinc passivized.

Supply schedule

• 4 piece.

Order No.	Units
01.130.934.7	1 unit



MIR20093

Brush strip

- Brush strip for all covers with cable entry.
- For dust-protected and flexible cable entry.
- Can be used instead of mounting the sliding covers in the top cover.
- Scope of delivery
 - 2 x brush strips.
- How supplied
 - In sets.

В	Version	Order No.	UP
for Rack width 600/800 mm	lenght 436 mm	01.130.998.9	2 units



Brush strips for covers

MIR20093

Brush Strips for Covers with Cable Entry on the Side

- Brush strip for all covers with cable entry.
- For dust-protected and flexible cable entry.
- Can be used instead of mounting the sliding covers in the top cover.
- Included in delivery
 - 4 x brush strips.
- Delivered
 - In sets.

Н	Version	Order No.	Units
800	Brush strip lateral	01.157.016.9-001	1 unit
1000	Brush strip lateral	01.157.016.9-003	1 unit
1100	Brush strip lateral	01.157.016.9-004	1 unit
1200	Brush strip lateral	01.157.016.9-005	1 unit





Cross beam

ITC20024

Castor Bracket

- Mobile version: an additional 2 castor mountings with castors including integrated cable entry.
- Set is loadable up to 4000N.
- Material / Finish
 - Steel sheet: powder-coated texture.

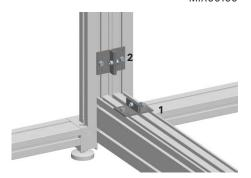
- Colour
 - RAL 7021 dark-grey.
- Included in delivery
 - 1 set of castor brackets.
 - Mounting kit.
- Delivery
 - In sets.

W	Version	Order No.	Units
600	MIR 2.0 castor bracket	01.157.073.8 001	1 set
800	MIR 2.0 castor bracket	01.157.073.8 003	1 set





MIR00100



DCM20084

Internal Mounting Rack Connector

- For mechanical, stable joining of rack and enclosure suites.
- Material / Finish
 - Steel sheet: 2 mm, galvanised.
- Installation positions
 - 1. On the horizontal extrusions (top & bottom and front & back).
 - 2. Vertically on the vertical extrusion (front & back and top & bottom).

Included in delivery

- 8 x mounting brackets (for connecting 2 racks / frames).
- Mounting kit.

Delivery

In sets.

Order No.	Units
01.130.935.7	1 set

MIR00161

Filter mat for plinth cover plate

for installation in plinth cover plate at the front and rear

Scope of delivery

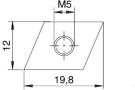
• 2 x filter mats.

•	How	supi	olied

In sets.

W	Version	Order No.	UP
600	MIR2/DCM	01.130.530.9	2 units
700	MIR2/DCM	01.130.531.9	2 units
800	MIR2/DCM	01.130.532.9	2 units

3,5





MIR00318

Assembly kit

Side panel threaded connection

- Used to screw on the side walls instead of quick connectors.
- Renders rack more sturdy.
- Material
 - Countersunk washers and mounting nuts, stainless steel.

Order No.

01.130.937.9

•	Scope of	de	livery	(for	2	side	pane	ls)
---	----------	----	--------	------	---	------	------	-----

- 16 x countersunk washers.
- 16 x mounting nuts, M5.
- 16 x countersunk screws, M5 x 12.


How supplied

• In sets.

Dimensi	ons i	in mm:		Conversion:
W = Width	n h	= Installation height U = Standard rack uni	t kg = Weight	1 mm = 0.03937 inch

UP

H = Height d = Insertion depth (1 U = 44.45 mm) 1 kg = 2.2046 pounds D = Depth L = Length UP = Packaging unit



DCM20082



DCM20083

Vertiv™ Knürr™ Connector Installed on Top

- For mechanical, stable joining of rack and enclosure suites.
- Can be installed on racks from the top directly into the die-cast corner piece.
- Easy access for installation from the outside.
- Material / Finish
 - Steel sheet: 3 mm, galvanized.

- Included in delivery
 - 2 x rack connectors (for connecting 2 racks / frames).
 - 4 x knurled screws, M12.

Delivery

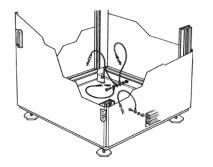
In sets.

Version	Order No.	Units
30 x 140	01.147.642.7	1 set

Earthing set / doors / top cover / side panel / rear panel

- For safe earthing of doors and panels.
- Scope of delivery
 - 1 x earthing connection.
 - 1 x Mounting kit.

- How supplied
 - In sets.



MIR00217

MIR00216

Model Order No. UP for side panel/backside panel 01.157.015.9-001 1 set for top cover 01.157.015.9-002 1 set for single doors 01.157.015.9-003 1 set for split doors 01.157.015.9-004 1 set

Cover screws

- Material
 - Plastic.
- How supplied
 - Sets of 4 units.

Order No.	UP
01.131.751.9	4 units



MIR20447

Dimensions in mm:					Con	version:			
W	= Width	h	= Installation height	U	= Standard rack unit	kg	= Weight	1 mm	= 0.03937 inch
Н	= Height	d	= Insertion depth		(1 U = 44.45 mm)			1 kg	= 2.2046 pounds
D	= Depth	L	= Length	UP	= Packaging unit				





MIR20331

Quick connectors

For side and rear panels

- Covers can be secured quickly by rotating the locks 90°.
- Easy to turn with wide flat-head screwdriver.
- Material / Colour
 - Final digit of order number 1: Polyamide PA66, RAL 7035, light-grey.
- Final digit of order number 9: Polyamide PA66, RAL 9011, dark-grey.

How supplied

• Sets of 50 units.

Model	Order No.	UP
for side panel RAL 7035	01.133.900.1	1 set
for side panel RAL 9011	01.133.900.9	1 set
for rear panel RAL 7035	01.133.910.1	1 set
for rear panel RAL 9011	01.133.910.9	1 set



MIR20464

Spacer bolt

- M12 bolts.
- Scope of delivery
 - Set of 4 units spacer bolt.

Order No.	UP
01.131.752.7	4 units

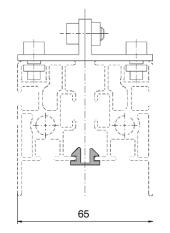
Cover extrusion for rack suites, IP 20



• PVC extruder cover, black.

Scope of delivery

- 2 x vertical lengths.
- 2 x depth lengths.



MIR00320



MIR20443

Н	D	U	Order No.	UP
1200	600	23	01.131.270.9	1 set
1800	600	37	01.131.273.9	1 set
2000	600	41	01.131.274.9	1 set
2200	600	46	01.131.275.9	1 set
1200	800	23	01.131.276.9	1 set
1800	800	37	01.131.279.9	1 set
2000	800	41	01.131.280.9	1 set
2200	800	46	01.131.281.9	1 set
1200	900	23	01.131.282.9	1 set
1800	900	37	01.131.285.9	1 set
2000	900	41	01.131.286.9	1 set
2200	900	46	01.131.287.9	1 set
2000	1000	41	01.127.760.9	1 set
2200	1000	46	01.127.761.9	1 set
2000	1200	41	01.127.762.9	1 set
2200	1200	46	01.127.763.9	1 set



MEC00074

Order No.	UP
01.131.745.9	1 set











MEC20194

- For hanging on crane hooks.
- The crane eyes are screwed into the threads provided on the basic frame.

Load rating

• Max. 6,800 N.

Material

• Tool steel, forged.

Scope of delivery


- 4 x ring bolts.
- 4 x washers.

How supplied

• In sets.



DCM20090



MIR20449

Mounting bracket

Fixed

- Sits flush ("airtight").
- Even load distribution on base.
- Also compatible with Knurr DCM™ racks.

Load rating

• 15,000 N static.

Material

• Sheet steel 3.0 mm.

Finish

• Order no. 1: Powder-coated texture, RAL 7035 light-grey.

• Order no. 8: Powder-coated texture, RAL 7021 dark-grey.

Scope of delivery

- 2 x mounting brackets for the depth.
- 2 x mounting brackets for the width.
- 1 x Mounting kit.

How supplied

W	Н	D	Order No.	UP
600	27	300	01.147.507.X-001	1 unit
600	27	600	01.147.509.X	1 unit
600	27	700	01.147.510.X	1 unit
600	27	800	01.147.511.X	1 unit
600	27	900	01.147.512.X	1 unit
600	27	1000	01.147.513.X	1 unit
600	27	1100	01.147.514.X	1 unit
600	27	1200	01.147.515.X	1 unit
800	27	300	01.147.507.X-003	1 unit
800	27	600	01.147.525.X	1 unit
800	27	700	01.147.526.X	1 unit
800	27	800	01.147.527.X	1 unit
800	27	900	01.147.528.X	1 unit
800	27	1000	01.147.529.X	1 unit
800	27	1100	01.147.530.X	1 unit
800	27	1200	01.147.531.X	1 unit





Combination lock

- Mechanical solution for a top-quality locking system.
- Access either via a three-digit code that can be individually set on the handle or via a master key for access to the rack independent of the code setting.
- Suitable for Knurr™ Miracel™ 2 / Knurr DCM™ rack single doors with swing handle.
- Subsequent retrofitting also possible without mechanical alteration.

Model	Order No.	UP
Single doors MIR2 / DCM / Smaract™ Doors, with swing handle	01.137.013.9	1 unit





MIR20460

Door locking set

- Scope of delivery
 - 1 lock set.
 - 2 keys (half-cylinder).

Model	Order No.	UP
MIR2 / Knurr DCM™ / Smaract™ Doors, with swing handle	05.041.299.9	1 set



MIR00069

Complete locking set

- Scope of deliver
 - 2 cylinders with 2 keys each.
 - 2 lockable fasteners for side panel with 2 keys each.

Model	Order No.	UP
MIR2 / DCM	01.130.940.9	1 set




Spare key for door

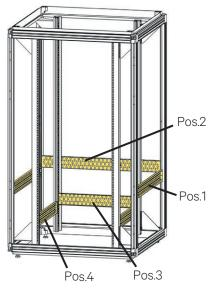
- Scope of delivery
 - 2 x keys.

Order No.	UP
00.078.467.9	1 unit

MIR20461



MIR00089



MIR88003

Multifunctional brace

- For routing cables with cable ties.
- For universal mounting option.
- Holes for mounting caged nuts.
- Distance between two multifunctional braces can be selected using T-slot.
- Installation on the extrusions of the rack frame or on the 19" extrusions, diagonal and lateral.

• Installation positions

- 1 toward rear of basic frame.
- 2 across width of basic frame.
- 3 across width of 19" extrusions.
- 4 toward rear of 19" extrusions.

Material

• Sheet steel 1.5 mm.

Finish

• Zinc-passivated.

Scope of delivery

• 4 x multifunctional braces.

How supplied

• In sets.

Remark

Pos. 4 fits only with LAN or T-Nut 19" extrusion.

D_{Rack}	d	Installation position	For rack type	Order No.	UP
300		1	Extension Kit 300mm	05.040.160.9-001	4 units
600		1	MIR2 / Knurr DCM™	05.040.160.9	4 units
800		1	MIR2 / Knurr DCM™	05.040.161.9	4 units
900		1	MIR2 / Knurr DCM™	05.040.162.9	4 units
1000		1	MIR2 / Knurr DCM™	05.040.163.9	4 units
1100		1	MIR2 / Knurr DCM™	05.040.164.9	4 units
1200		1	MIR2 / Knurr DCM™	05.040.165.9	4 units
600		2	MIR2 / Smaract™	05.040.173.9	4 units
800		2	MIR2	05.040.174.9	4 units
		3	$MIR2$ / $Knurr$ DCM m / $Smaract^{m}$ / DPR	05.040.175.9	4 units
600	365	4	MIR2 / Smaract™	05.040.168.9	4 units
800	565	4	MIR2 / Smaract™	05.040.169.9	4 units
600	440	4	MIR2 / Smaract [™]	05.040.170.9	4 units
800	640	4	MIR2 / Smaract [™]	05.040.171.9	4 units
900	740	4	MIR2 / Smaract™	05.040.172.9	4 units
1000	740	4	MIR2 / Smaract™	05.040.172.9	4 units





MEC20091



MEC20078

Cable routing brace

- Fitted to the Miracel[™] 2 / Knurr DCM[™]/
 Smaract[™] basic frame and the
 19" extrusion.
- Cables fastened using Velcro and cable ties.
- For organized cable management with in the rack.
- Two-sided installation.
- Provides universal mounting using caged nuts (all dimensions can be accommodated; caged nuts are flexible).

Material

• Sheet steel, 1.5 mm.

Finish

• Zinc-passivated.

Scope of delivery

- 4 x cable routing braces.
- 1 x Mounting kit.

How supplied

· Single items.

Note

If required, please also order Velcro rolls .

	Pos.2
Pos.3	Pos.1

MIR88001	
----------	--

D	L	Model	For rack type	Order No.	UP
300	193,5	Pos. 1	Extension Kit 300mm	05.040.200.9-001	4 units
600	455	Pos. 1	MIR2 / Knurr DCM™	05.040.200.9	4 units
800	655	Pos. 1	MIR2 / Knurr DCM™	05.040.201.9	4 units
900	755	Pos. 1	MIR2 / Knurr DCM™	05.040.202.9	4 units
1000	855	Pos. 1	MIR2 / Knurr DCM™	05.040.203.9	4 units
1200		Pos. 1	MIR2 / Knurr DCM™	05.040.205.9	4 units
	534	Pos. 2	Smaract™	05.040.213.9	4 units
	468	Pos. 3	Smaract™/DPR	05.040.215.9	4 units

Dimensions in mm:		Conver	
W - Width h - Installation height II	= Standard rack unit	ka = Weight	1 mm = 0.03037 i

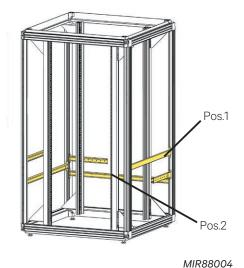
W = Width h = Installation height U = Standard rack unit kg = Weight 1 mm = 0.03937 inch

H = Height d = Insertion depth (1 U = 44.45 mm) 1 kg = 2.2046 pounds

D = Depth L = Length UP = Packaging unit



MEC00113



C extrusion rail

- Cables secured with U-clamps or cable clamping bars.
- Space-saving installation between the extrusions on the basic rack.
- Two-sided installation.

Material

• Sheet steel, 1.5 mm, zinc-passivated.

Finish

Zinc-passivated.

Scope of delivery

- 4 x extrusion rails.
- 1 x Mounting kit.

How supplied

• In sets.

Note

Please also order U-clamps, cable clamping bars or threaded plates.

D	W	Installation position	For rack type	Order No.	UP
300		1	Extension Kit 300mm	05.040.180.9-001	4 units
800		1	MIR2 / Knurr DCM™	05.040.181.9	4 units
900		1	MIR2 / Knurr DCM™	05.040.182.9	4 units
1000		1	MIR2 / Knurr DCM™	05.040.183.9	4 units
1200		1	MIR2 / Knurr DCM™	05.040.185.9	4 units
	600	2	Smaract™	05.040.193.9	4 units
	800	2	MIR2	05.040.194.9	4 units



MIR00096

C extrusion rail

- Cables secured with U-clamps or cable clamping bars.
- Cable clamping close to entry point (type 1).
- Suitable for use with cover panel including cable entry.

Material / Finish

• Sheet steel, 1.5 mm, zinc passivated.

Scope of delivery

- 1 x C extrusion rail.
- 1 x Mounting kit.

How supplied

• In sets.

Note

Please also order U-clamps, cable clamping bars or threaded plates.

	Ž
	Pos.1
	Pos.2
	1410000


MIR88002

W	L	Model	Order No.	UP
600	482.5	Pos. 1: MIR2 / Knurr DCM™	05.040.080.0	1 unit
800	682.5	Pos. 1: MIR2 / Knurr DCM™	05.040.082.0	1 unit
19"	482.5	Pos. 2: MIR2 / Knurr DCM™ / Smaract™ / DoubleProRack	01.110.719.9	1 unit





DCM20077



DCM20076

Type 1

Vertiv™ Knürr™ MIR2 / Vertiv™ Knürr DCM™ PDU Bracket

- For orderly cable management in the rack.
- For hanging in trade-standard PDUs without tools.
- Especially suited to Vertiv[™] Geist[™] rPDUs.

Material / Finish

• Steel sheet, 1.5 mm, zinc passivated, powder-coated.

- Colour
 - Final digit of order number .1: RAL 7035 light-grey.
 - Final digit of order number .8: RAL 7021 dark-grey.

Scope of delivery

- 1 x PDU bracket.
- 1 x Mounting kit.

How supplied

• In sets.

W	H _{Rack}	D	U	Order No.	UP
125	2000	25	42	01.147.816.X	1 unit
125	2200	25	47	01.147.817.X	1 unit

PDU mounting kit



- Suitable for Miracel™ 2 and Knurr DCM™ racks.
- For installing 1 or 2 PDUs.
- Installation options are described in the "Installation instructions for PDUs" manual.

Material / Finish

• Sheet steel, 2 mm,

zinc passivated.

Scope of delivery

- 2 x L mounting brackets.
- 2 x angular mounting brackets.
- 1 x Mounting kit.

How supplied

In sets.

CO.

MEC20222

MEC20223 Type 2

P = assemble to order (shipped within 5 working days)
Caution: In case of larger orders, delivery times
may increase.

Model	For rack type	Order No.	UP
Type 1: short	MIR2 / Knurr DCM™	01.147.813.9	1 set P
Type 2: long	MIR2 / Knurr DCM™	01.147.814.9	1 set

Dimensions in mm:					Con	version:			
W	= Width	h	= Installation height	U	= Standard rack unit	kg	= Weight	1 mm	= 0.03937 inch
Н	= Height	d	= Insertion depth		(1 U = 44.45 mm)			1 kg	= 2.2046 pounds
D	= Depth	L	= Length	UP	= Packaging unit				



DCM20107

Vertiv™ Knürr DCM™ Seismic Kit

- Retrofitting set for Knurr DCM[™] racks.
- Installed on site.
- Rack with installed seismic kit tested in accordance with Telcordia GR63 Zone 4.
- Maximum total load for seismic application: 500 kg per rack.
- Material / Finish
 - Steel sheet, powder-coated.

- Colour
- RAL 7021, dark-grey.

Scope of delivery

- 2 x seismic frames.
- Support for rear EIA-compliant level.
- 1 x Mounting kit.

How supplied

• In sets.

W	Н	Model	Order No.	UP
600	2000	Knurr DCM™ USA	01.147.909.8	1 set
600	2000	Knurr DCM™ Standard	01.147.912.8	1 set

for Knurr DCM™ Rack only



DSC00194

Vertiv™ Knürr DCM™ gap sealing depth profil

- Quick and easy retrofitting.
- Gap sealing between the linked rack.
- Material
 - Steel sheet, zinc-passivated 1,5 mm.
- Scope of delivery
 - 2 gab sealings.
 - Mounting kit.
- How supplied
 - In Sets.



DSC00202

Description	Order No.	UP		
for Knurr DCM™ Rack only	01.147.643.9	1 unit		





MIR20051

Tilt restraint for Vertiv™ Knürr™ MIR2 only 2 Racks, Quick Assembly System

- Quick and easy mounting
- Used as required

- Included in delivery
 - 2 x tilt restraints.
- Delivery
 - In sets.

Description	Order No.	UP
for MIR2 Rack only	01.127.310.9	2 units



Tilt Restraint for Vertiv™ Knürr DCM™

- Quick and easy mounting and removal.
- Can be integrated in the Vertiv™ Knürr DCM™ rack.
- Use only as required.
- Scope of delivery
 - 2 x anti-tilt restrainers.
- How supplied
 - In sets.

Description	Order No.	UP
for Knurr DCM™ Rack only	01.147.641.9	2 unit

Dimensions in mm:					Conv	ersion:			
W	= Width	h	= Installation height	U	= Standard rack unit	kg	= Weight	1 mm	= 0.03937 inch
Н	= Height	d	= Insertion depth		(1 U = 44.45 mm)			1 kg	= 2.2046 pounds
D	= Depth	L	= Length	UP	= Packaging unit				



Vertiv.com | Vertiv Infrastructure Limited, George Curl Way, Southampton, SO18 2RY, VAT Number: GB188146827

© 2022 Vertiv Group Corp. All rights reserved. Vertiv[™] and the Vertiv logo are trademarks or registered trademarks of Vertiv Group Corp. All other names and logos referred to are trade names, trademarks or registered trademarks of their respective owners. While every precaution has been taken to ensure accuracy and completeness here, Vertiv Group Corp. assumes no responsibility, and disclaims all liability, for damages resulting from use of this information or for any errors or omissions. Specifications, rebates and other promotional offers are subject to change at Vertiv's sole discretion upon notice.