

Vertiv[™] Geist[™]

Product Overview



Product Overview

Vertiv[™] designs and manufactures industry-leading hardware and software to power, cool, monitor and manage critical data center infrastructure.

Vertiv[™] Geist[™] solutions include:



Rack Power Distribution



Network Switch Cooling



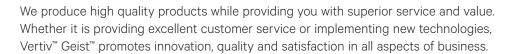
Environmental Monitoring











Design, Assembly and Testing

On-site engineering, reliability, conformance and compliance labs allow us to design, manufacture and ship rPDUs so they arrive when you need them.

Each new unit is built and approved in our labs before being released to production.

Every unit is 100% tested for reliability and functionality.

► Fully Compliant — Worldwide Approvals

Conformance labs with a dedicated compliance and reliability engineering team ensure conformance to global standards for safety, reliability and accuracy.

Largest rPDU Selection in the Industry

rPDUs stocked in the channel for immediate availability.

Standard units are built-to-order and shipped in as little as 3 to 5 business days.

Quick Turn Around on Configure-to-Order and Engineer-to-Order rPDUs

Cord length and chassis color changes can be shipped in as little as 5 to 7 business days.

Engineer-to-Order units designed to meet your unique specifications shipped in as little as 2 to 3 weeks.



The Broadest Range of rPDU Options Available

Vertiv™ Geist™ offers a wide range of Monitored and Switched rPDUs equipped with a network interface to allow for remote monitoring, management, and automated alerts. These units offer important insights on how to improve data center energy efficiency while enabling you to prevent downtime, providing notifications when user-specified thresholds for power and environmental conditions are breached.

Intelligent rPDUs

Monitored

Monitored rPDUs provide power usage remotely with access to the rPDU current, voltage, real power, apparent power, power factor and kilowatt hours. Available in Unit Level and Outlet Level monitoring configurations.

Switched

Switched rPDUs provide all the benefits of a Monitored rPDU plus the ability to remotely turn on, turn off, or reboot power at each outlet. Available in Unit Level and Outlet Level monitoring configurations.

Basic and Metered rPDUs


Basic

Basic rPDUs offer reliable, space saving and cost-effective power distribution at the rack while meeting a broad range of power distribution requirements for all IT applications.

Metered

Metered rPDUs come equipped with a digital display providing power consumption data helpful in preventing overloads.

*Environmental Sensors compatible with the Intelligent rPDUs are located on page 11.



Finding the Right rPDU

Feature Basic Metered **Monitored Switched** Power Distribution Current Meter VLC Enabled Network Interface USB **Environmental Monitoring** Optional **Outlet-Level Monitoring** Optional **Outlet-Level Switching** Upgradeable & Hot-Swappable ✓ **U-Lock Outlets** Combination Outlet C13 / C19 Horizontal and Vertical Configurations Color Chassis Options


rPDU Type



Environmental Monitoring*

Combination Outlet C13 / C19





LED Rotatable
Display with VLC


Remote Connectivity

Ordering Information

To learn more about services and other Vertiv[™] solutions, visit

Vertiv.com

Overview



Fault-Tolerant Daisy Chaining

 Simplifies intelligent rPDU connectivity and ensures data is reported, even if a break in the communication chain occurs.

High Temperature Grade

• 60°C temperature rating ensures reliable operation in high temperature environments.

Input Power Monitoring

• 1% Accuracy (ANSI and IEC)allows data center managers to accurately reconcilepower usage.

Low-Profile Breakers

• Compact profile to install in tight spaces for units requiring breakers.

5

Universal Power Distribution Unit (UPDU)

The Vertiv™ Geist™ UPDU is the most versatile and robust rack power distribution unit on the market with a universal power input and pivoting connector that can mate to any geographically specific Facility Side Cable, simplifying management and enabling rapid IT infrastructure deployments worldwide.

The universal design enables a single unit to be purchased, installed, and shipped to any location regardless of power requirements.



How does it work?

- Select a Vertiv Geist UPDU model based on anticipated maximum rack power usage.
- Choose between a 2U
 Horizontal or OU Vertical with a variety of monitoring, management, and outlet configuration options.
- Install the same model in all racks and cabinets.
 The pivoting input adjusts from 0 to 90 degrees to simplify power cable routing.
- 4. Identify the facility power available for each location and select the Facility Side Cable with the appropriate power configuration needed.

Utilities

Device Director

Device Director is a comprehensive, Windows-based utility that is used to install, configure and maintain multiple Vertiv™ Geist™ devices within a single interface.

Device Director helps you set the IP addresses of multiple devices, configure user accounts, modify network settings, update firmware, export/import configuration settings and validate device connectivity.

Device Director gives you a powerful and easy way to mass configure Vertiv Geist devices, and effectively reduces setup time and maintenance cost.

- Automatic discovery of Vertiv Geist devices on the network
- Mass configuration of device and network settings
- Bulk firmware updates

Vertiv™ Geist™ Mobile

The Vertiv™ rPDU Scanner provides full visibility of the power distribution unit and its power consumption at your fingertips.

Using Visible Light Communication (VLC) technology, the Upgradeable line of rPDUs optically transmit information to your handheld device providing easy, secure, and instant access to power usage data at the cabinet or rack.

- · Real-time capture of comprehensive rPDU data
- Automation of rPDU inventory management
- Secure & interference-free wireless data transmission
- Available on networked and non-networked rPDUs

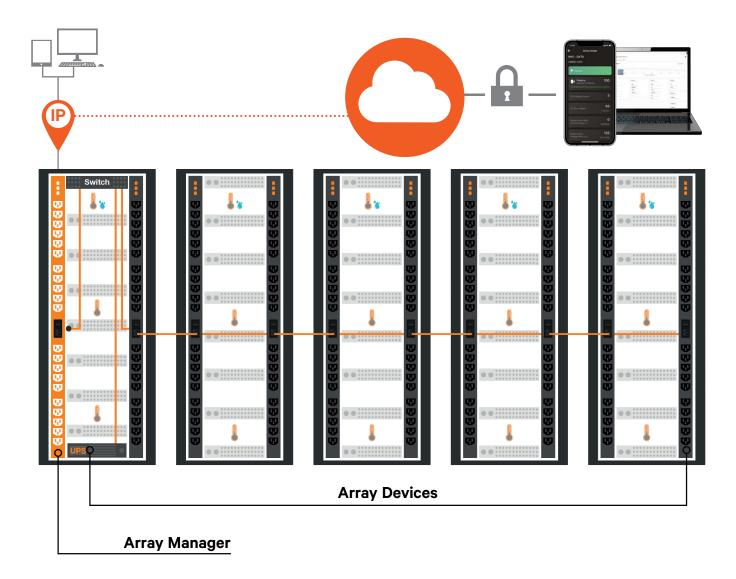






Vertiv™ Intelligence Director

PLUG-N-PLAY DATA CENTER INFRASTRUCTURE ENABLING LIGHTNING FAST DEPLOYMENTS



The next generation of Vertiv™ Geist™ rPDUs offer enhanced monitoring and simplified networking with the introduction of Vertiv™ Intelligence Director.

- *One unit per group is required to have an IMD-03E, IMD-03E-S, IMD-3E or IMD-3E-S. An IMD-03E-S can be purchased separately to upgrade a Monitored Unit Level unit.
- **Vertiv Intelligence Director compatible with Vertiv™ Liebert* GXT4, GXT5, PSI5, and VRC products.

- On Monitored* and Switched units, users have the ability to daisy chain up to 50 devices with a single IP address.
- Access data from all downstream rPDU and UPS** devices from one rPDU.
- Users are able to aggregate data by grouping devices by rack or row.
- Downstream devices self-configure, significantly reducing deployment time.
- Securely transmit device data to the Vertiv[™] Intelligence cloud for anytime access to critical infrastructure information.

How it works

- **1.** Designate a Switched or Monitored unit as the array manager.
- Connect up to 50 devices through a network switch or by daisy chaining the rPDUs to the array manager.
- Securely access array device data via SNMP or the array manager user interface through a single IP address and bring the consolidated data in your private cloud.
- 4. Bring your infrastructure data together with the option to connect to the Vertiv Intelligence cloud platform.

Overview

Product Types

Passive SwitchAir™

Passive SwitchAir™ provide a dedicated path for cool air to flow to the air intake of the network switch.

Active SwitchAir™

Active SwitchAir™ utilize internal fans to pull cool air from the front of the cabinet to the air intake of the network switch.

Product Features

Targeted Airflow

 Provides a path for cool air to flow to the intake of network switch equipment.

Airflow Management

 Creates a barrier to effectively prevent hot exhaust air from entering switch intakes.

Fast Installation

 Easily install the SwitchAir into the front of the cabinet in the same U space as the network switch equipment.

Easy Selection

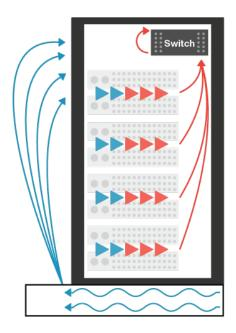
 Utilize the SwitchAir[™] Finder to identify the SwitchAir with the airflow pattern needed for installed network equipment.

Say Goodbye to Overheated Switches

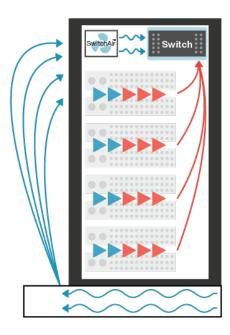
SwitchAir™ Cooling

Network switches, load balancers and routers typically sit at the top and back portion of the rack. In a traditional Hot Aisle / Cold Aisle data center design, this placement makes it difficult for cold air to flow from the front of the rack to the air intakes of network switch equipment increasing chances of failure over time. If network equipment begins to overheat, blanking panels are commonly removed from the front of the rack in an effort to provide cool air to the device. This ultimately results in recirculation of hot air into the cold aisle potentially increasing the intake temperature of other devices in the rack.

The SwitchAir replaces the blanking panel and provides a path for cool air to flow from the front of the rack to the air intakes regardless of where the equipment is mounted.



Network switches mounted at the top and rear of the rack are susceptible to heated air from the servers. This hot air is recirculated, putting stress on the device.



SwitchAir™ products direct cool air to the network switches, significantly lowering operating temperatures.





SwitchAir™ for Every Switch

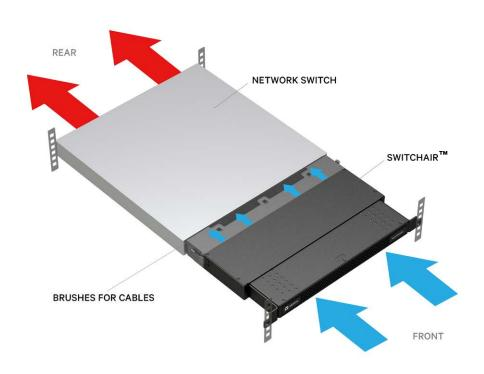
MODEL#	CATEGORY	SWITCH AIRFLOW PATH	PROFILE	AIRFLOW VOLUME
SA1-01001NB	Passive	Dual Side Intake	1U	N/A
SA1-01001SS	Passive	Single Side Intake	1U	N/A
SA1-01002	Passive	Rear intake - Front Exhaust	1U	N/A
SA1-01002L	Passive	Rear intake - Front Exhaust	1U	N/A
SA1-01002S	Passive	Rear intake - Front Exhaust	1U	N/A
SA1-01002XLNB	Passive	Rear intake - Front Exhaust	1U	N/A
SA1-02003	Passive	Rear intake - Front Exhaust	2U	N/A
SA1-02003XS	Passive	Rear Intake	2U	N/A
SA1-02005	Passive	Side Intake	2U	N/A
SA1-03001	Passive	Side Intake	3U	N/A
SA1-09001	Passive	Side Exhaust Deflector	9U	N/A
SA2-002	Active	Side Intake or Rear Intake	2U	47 CFM
SA2-003	Active	Single Side Intake	2U	47 CFM
SA2-004	Active	Front Intake	2U	94 CFM
SA2-006	Active	Side Intake Core Switch	2U	188 CFM

Which SwitchAir™ is right for your switch?

The SwitchAir™ provides cooling solutions for a wide range of switches and airflow configurations. To determine the SwitchAir that is right for your device, visit the SwitchAir™ Finder at www.Vertiv.com.

If you are unable to find your specific switch model, contact a local Vertiv sales representative for assistance.

How it Works



Availability

Built-to-Order

Contact a Vertiv sales representative or your preferred distribution partner for purchase.

9

Proactively Monitor Your Data Center

Vertiv[™] Geist[™] Watchdog Environmental Monitors enable you to remotely monitor a variety of environmental parameters in critical areas. Get alerts when user-specified thresholds are breached. Proactively resolve issues to prevent downtime and equipment failure.

Watchdog 100/100P

The Watchdog 100 combines environmental monitoring with remote relay control. The unit comes equipped with on-board sensors. The unit may be ordered with built-in Power-over-Ethernet (PoE).

Watchdog 15/15P

The Watchdog 15 is a self-contained environmental monitor with on-board sensors. The unit may be ordered with built-in Power-over-Ethernet (PoE).

GTHD/GT3HD

Temperature, Humidity, Dew Point Sensor Kit

The GTHD & GT3HD sensors collect and transmit real-time data to protect critical data center and Edge equipment from heat and moisture. The sensors can be daisy chained together to simplify installation.

The GT3HD comes equipped with two additional inputs for temperature sensors to monitor the top, middle, and bottom of a server cabinet.

Keep an eye on environmental conditions surrounding your mission critical infrastructure.



Temperature



Airflow



Power Failure



Smoke



Amperage



Humidity/Dew Point



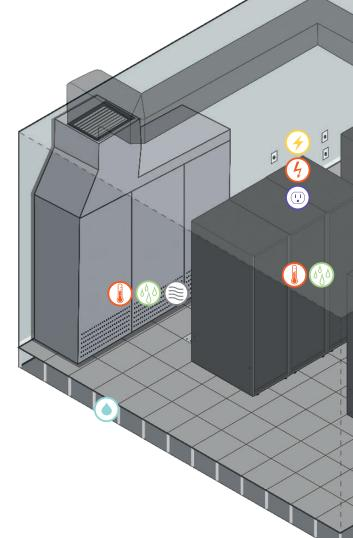
Door Position



Voltage



Water Leaks





Watchdog 100/100P

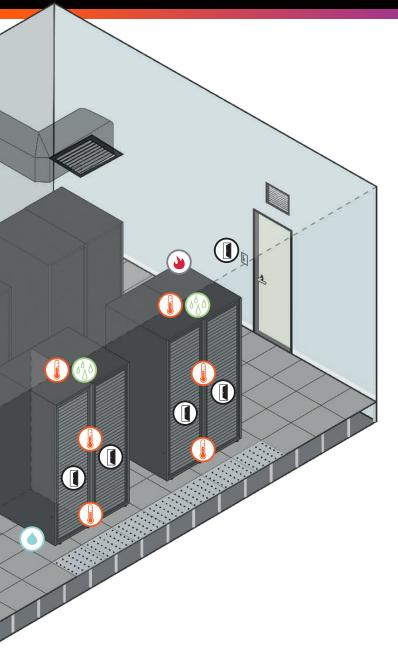




GTHD/GT3HD

Watchdog 15/15P





Environmental Monitor Product Overview

	Feature	Watchdog 15	Watchdog 100
On Board Sensors	Temperature	•	•
	Humidity / Dew Point	•	•
External	# Plug-n-Play Sensor Ports	2	2
	Max Plug-n-Play Sensor Capacity	4	4
	# Dry-Contact / 0-5V Sensor Ports	0	4
Hardware	Built-in PoE	Optional	Optional
	Dry-Contact Relay Outputs	0	1
	Rackmount 19" 1U		•
	Ethernet	10/100	10/100
Web Server	USB		
	IPv6	•	•
	HTTP / HTTPs	•	•
	DHCP	•	•
Firmware	JSON API	•	•
	Real Time Sensor Data Feeds	•	•
	Sensor Data Logging & Graphing	•	•
	Data Logs	CSV, JSON	CSV, JSON
	SNMP (v1, v2c, v3)	•	•
	Email & Email-to-SMS Alerts	•	•
	Alarm Escalations	•	•
	Alarm Repeat	•	•
	Alarm Delay	•	•
	Alarm Valid Hours	•	•
	Encryption via TLS	•	•
	Login Security	3 Admin, Con	trol, View Only
	Compatible with Device Director	•	•
Senefits	Free Firmware Updates	•	•
	Free Technical Support	•	•
Δ	Warranty	5 Ye	ears**
Reg	Regulatory Compliance UL, FCC, CE, RoHS		

^{**}Standard 3 year warranty incresed to 5 years with product warranty registration within 120 days of purchase.

Plug-n-Play Sensors:

Temperature (SRT)
Temperature/Humidity/Dew Point (GTHD)
Temperature/Humidity/Dew Point (GT3HD)
Temperature/Humidity/Dew Point/Airflow (RTAFHD3)
Analog-to-Digital Converter (A2D)

Analog/Dry Contact Sensors

Door Position (NO/NC)
Smoke Detector (NO/NC)
Flood Sensor (Conductivity)
Water Sensing Cable Kit (NO/NC)
Power Failure Sensor (0-5V)
Current Transducer 30/60/120A (0-5V)
Isolated Voltage Sensor (0-5V)

The above list of Environmental Sensors are compatible with Vertiv™ Geist™ Intelligent rPDUs.

11

